6496 University Parkway Sarasota, Florida 34240



Roper Technologies, Inc.

April 26, 2024

Dear Fellow Shareholders:

As your Board of Directors, we oversee Roper's efforts to continually create sustainable long-term value for you. Together with our management team, we continuously enhance and efficiently execute our strategy through prudent risk management, disciplined capital deployment, sound strategic thinking, disciplined operational rigor, performance-driven compensation programs, effective talent and succession planning, adherence to the highest ethical standards and levels of integrity, and ongoing review and refinement of the Board's governance practices.

Our Strategy for Long-Term and Elite Value Creation for Shareholders

Over the past fifteen years, our shareholders earned a compound annual return of 19.1% and a total shareholder return of 1273.7%, over two times the total return of the S&P 500 of 610.8%. In 2023, Roper delivered a 26.9% annual return to our shareholders, slightly ahead of that of the S&P 500.

Our long history of superior shareholder returns is the result of Roper's simple, yet powerful strategy:

- Cash Generation Through Operating Excellence: Our enterprise consists of niche, asset-light businesses with leading software solutions and technologies that generate significant free cash flow, enabling future investments for sustainable long-term growth. Operating excellence, underpinned by our strategic focus on intellectual capital, product development, go-to-market strategies, and a high degree of customer intimacy drives cash generation which, in 2023, resulted in another strong year of performance with adjusted operating cash flow and adjusted free cash flow of \$2.07 billion and \$1.96 billion, respectively.
- **Disciplined Capital Deployment:** We have a unique and disciplined capital deployment model that has guided the successful investment of billions of dollars into additional businesses becoming part of the Roper portfolio. Unlike many companies that use cash to pay large dividends and routinely implement share buyback plans, Roper deploys the vast majority of its available cash to acquire new businesses to fuel compounding cash flow growth and value creation for shareholders. After the successful completion of our divestiture strategy to reduce the cyclicality and asset intensity within our enterprise in 2022, this past year we allocated \$2.1 billion of capital toward vertical software acquisitions, highlighted by Syntellis Performance Solutions, which was successfully combined with our Strata Decision Technology business during the year. We entered 2024 poised to deploy substantial capital towards our acquisition strategy, and in February completed the acquisition of Procare Solutions, a provider of niche, mission critical software for early childhood education centers, for \$1.75 billion (net of future tax benefits).

The Board's Role in Roper's Success

The Board contributes significantly to Roper's strong performance. As directors, each of us commits to the extensive time obligation and rigorous workload required to serve on Roper's Board, including participation in at least 15 days of Board meetings each year. We continually monitor the existing portfolio of Roper businesses, review capital deployment opportunities, and carefully examine the ways Roper can create additional value for shareholders. Between Board meetings, we continue our discussions with management and each other, enabling the Company to draw from our broad experiences and expertise.

Our direct involvement in and deep understanding of the Company allows us to address a multitude of issues, including acquisition selection, capital deployment, and succession planning, while sustaining Roper's successful culture and business model.

Our Governance and Other Best Practices

Roper remains committed to strong corporate governance as demonstrated by the following practices:

- Declassified Board. Our directors are elected annually.
- **Majority Voting for Directors.** Our By-laws require the resignation of incumbent directors who fail to obtain a majority of votes cast in uncontested elections.
- **Proxy Access.** Our By-laws permit a shareholder, or a group of up to 20 shareholders, that has owned at least 3% of our outstanding common stock continuously for at least three years to nominate and include in our proxy materials up to the greater of two directors or 20% of the number of our directors then in office.
- Independent Chair of the Board. Amy Woods Brinkley became our current Independent Chair of the Board on June 1, 2021.
- Executive Compensation Alignment with Shareholders. Because our shareholder value creation is derived from the Roper executive team's capital deployment strategy and ability to operate a broad portfolio of businesses, our executives must possess a unique set of skills. We continue to refine our executive compensation practices to maintain close alignment with shareholder interests.
- Pay for Performance. Similar to prior years, in 2023, total direct compensation at target that was at risk and tied to stock price and performance objectives was 95% for the CEO, and 89% on average for our other named executive officers.
- **Diverse Board Membership.** 40% of directors nominated for election are women and 20% are racially/ ethnically diverse. In addition, 75% of committee chairs are women, as is our Independent Chair of the Board, and one director identifies as LGBTQ+.
- Clear Oversight of ESG and Human Capital Management. The Nominating and Governance Committee has oversight responsibility for matters related to Environmental, Social, and Governance (ESG) and Human Capital Management.
- Shareholder Outreach Program. Roper's senior management team regularly engages shareholders for feedback.

ESG

While we are only in the third year of our ESG journey, we are confident in our ability to continue to drive improvements and meet the ESG expectations of our stakeholders. For example, in 2023 we expanded our data collection efforts to include Scope 3 emissions and in 2024 we made a commitment to the Science Based Target initiative (SBTi) to set a near-term science-based emission reduction target.

Open Communications With Our Shareholders

We value your continued support and input and ask that you continue to share your comments with us. Communications may be addressed to the directors in care of the Corporate Secretary, Roper Technologies, Inc., 6496 University Parkway, Sarasota, Florida, 34240.

Sincerely,

The Board of Directors

Any Woods Brinkley Deugh

Shellye L. Archambeau

Amy Woods Brinkley

Irene M. Esteves

Server Thomas P. Jog

L. Neil Hunn

Robert D. Johnson

Thomas P. Joyce, Jr.

Joh

Launa B. Thatcher RFWalluc

John F. Murphy

Laura G. Thatcher

Richard F. Wallman

Christopher Wright

[THIS PAGE INTENTIONALLY LEFT BLANK]

NOTICE OF THE 2024 ANNUAL MEETING OF SHAREHOLDERS

2024 ANNUAL MEETING INFORMATION

For additional information about our Annual Meeting, see Annual Meeting and Voting Information on page 60.

Roper Technologies

Meeting Date: June 12, 2024 Meeting Place: The Westin Sarasota 100 Marina View Drive Sarasota, Florida 34236 Meeting Time: 10:00 a.m. (Eastern) Record Date: April 18, 2024

ANNUAL MEETING BUSINESS

Roper's annual meeting of shareholders will be held June 12, 2024 to:

- elect as directors the ten nominees named in the accompanying proxy statement;
- approve, on an advisory basis, the compensation of our named executive officers;
- ratify the appointment of PricewaterhouseCoopers LLP as the company's independent registered public accounting firm for 2024;
- vote on a shareholder proposal if properly presented at the meeting; and
- transact any other business that may be properly brought before the annual meeting.

PROXY MATERIALS

On or about April 26, 2024, we began distributing to each shareholder entitled to vote at the annual meeting either: (i) a Meeting Notice; or (ii) this proxy statement, a proxy card and our 2023 Annual Report to Shareholders and Form 10-K. The Meeting Notice contains instructions to electronically access our proxy statement and our 2023 Annual Report to Shareholders and Form 10-K, how to vote via the internet or by mail and how to receive a paper copy of our proxy materials by mail, if desired.

VOTING AT THE ANNUAL MEETING

Your vote is important. Shareholders who are owners of record of Roper common shares at the close of business on April 18, 2024, the record date, or their legal proxy holders, are entitled to vote at the annual meeting. Whether or not you expect to attend the annual meeting, we urge you to vote as soon as possible by one of these methods:







Mail Signed Proxy Card: Follow the instructions on your proxy card or voting instruction form

If you are a beneficial owner of shares held through a broker, bank or other holder of record, you must follow the voting instructions you receive from the holder of record to vote your shares. Shareholders may also vote at the annual meeting. For more information on how to vote your shares, please refer to *Annual Meeting and Voting Information* on page 60.

John K. Stipancich Executive Vice President, General Counsel and Corporate Secretary

Important Notice Regarding the Availability of Proxy Materials for the Annual Meeting of Shareholders to be Held on June 12, 2024

This Notice of the Annual Meeting of Shareholders, our Proxy Statement and our Annual Report to Shareholders and Form 10-K are available free of charge at www.proxydocs.com/ROP.

[THIS PAGE INTENTIONALLY LEFT BLANK]

TABLE OF CONTENTS

i

PROXY STATEMENT SUMMARY	i
PROPOSAL 1: ELECTION OF DIRECTORS	1
BOARD OF DIRECTORS	2
CORPORATE GOVERNANCE	8
ENVIRONMENTAL, SOCIAL, AND GOVERNANCE	11
BOARD COMMITTEES AND MEETINGS	13
DIRECTOR COMPENSATION	17
BENEFICIAL OWNERSHIP	19
DELINQUENT SECTION 16(a) REPORTS	20
COMPENSATION DISCUSSION AND	
ANALYSIS	21
Overview	21
Creating Shareholder Value	22
Overview of Our Executive Compensation Program	26
Elements of Compensation	28
Compensation Process	30
Analysis of 2023 Compensation	35
Additional Information About Our Program	41
COMPENSATION COMMITTEE INTERLOCKS AND INSIDER	
PARTICIPATION	43
COMPENSATION COMMITTEE REPORT	43
EXECUTIVE COMPENSATION	44
2023 Summary Compensation Table	44
2023 Grants of Plan-Based Awards	45
2023 Outstanding Equity Awards at Fiscal Year End	46

2023 Option Exercises and Stock Vested	48
2023 Non-Qualified Deferred Compensation	48
Potential Payments upon Termination or Change in Control	48
Summary of Termination Payments and Benefits	49
CEO Pay Ratio	51
Pay Versus Performance	52
PROPOSAL 2: ADVISORY VOTE TO APPROVE COMPENSATION OF THE COMPANY'S NAMED EXECUTIVE OFFICERS	55
AUDIT COMMITTEE REPORT	56
INDEPENDENT PUBLIC ACCOUNTANT'S FEES	57
PROPOSAL 3: RATIFICATION OF THE APPOINTMENT OF PRICEWATERHOUSECOOPERS LLP AS OUR INDEPENDENT REGISTERED PUBLIC ACCOUNTING FIRM FOR THE YEAR ENDING DECEMBER 31, 2024	57
PROPOSAL 4: SHAREHOLDER PROPOSAL	58
ANNUAL MEETING AND VOTING INFORMATION	60
INFORMATION REGARDING THE 2025 ANNUAL MEETING OF SHAREHOLDERS	64
OTHER MATTERS	65
APPENDIX A—RECONCILIATIONS	A-1

[THIS PAGE INTENTIONALLY LEFT BLANK]

PROXY STATEMENT SUMMARY

This summary highlights information about Roper Technologies, Inc. (the "Company", "Roper", "we", "us" or "our") and the upcoming 2024 Annual Meeting of Shareholders (the "2024 Annual Meeting"). It does not contain all of the information you should consider. We recommend reading the complete proxy statement (the "Proxy Statement") and our 2023 Annual Report to Shareholders (the "2023 Annual Report"), which includes our Annual Report on Form 10-K, before voting. The Proxy Statement and the enclosed proxy card are being mailed or otherwise made available to shareholders on or about April 26, 2024.

2024 ANNUAL MEETING OF SHAREHOLDERS

Date and Time:	Record Date:	Place:
Wednesday, June 12, 2024	April 18, 2024	The Westin Sarasota
10:00 a.m. (Eastern)		100 Marina View Drive
		Sarasota. Florida 34236

VOTING MATTERS AND BOARD RECOMMENDATIONS

Proposals	Board Recommendation	Vote Required
1: Election of ten directors for a one-year term	FOR EACH NOMINEE	Majority of votes cast
2: Advisory vote to approve the compensation of our named executive officers	FOR	Majority of shares present in person or represented by proxy
3: Ratification of the appointment of PricewaterhouseCoopers LLP as our independent registered public accounting firm for 2024	FOR	Majority of shares present in person or represented by proxy
4. Shareholder proposal regarding majority voting requirements	NO RECOMMENDATION	Majority of shares present in person or represented by proxy



2024 DIRECTOR NOMINEES

Shareholders are electing all ten director nominees who each will serve for a one-year term expiring at the 2025 Annual Meeting of Shareholders (the "2025 Annual Meeting").

			[COMM	ITTEES	
Name and Primary Occupation	Age	Director Since	Independent	AC	сс	NGC	EC
Shellye L. Archambeau Former Chief Executive Officer, MetricStream, Inc.	61	2018	•			Chair	•
Amy Woods Brinkley Retired Chief Risk Officer, Bank of America Corp.	68	2015	•		•	•	Chair
Irene M. Esteves Former Executive Vice President, Chief Financial Officer, Time Warner Cable Inc.	65	2021	•	•		•	
L. Neil Hunn President and Chief Executive Officer, Roper Technologies, Inc.	52	2018					
Robert D. Johnson Chairman, Spirit AeroSystems Holdings, Inc.	76	2005	•		•	٠	
Thomas P. Joyce, Jr. Retired President and Chief Executive Officer, Danaher Corporation	63	2021	•	•	•		
John F. Murphy Former Executive Vice President and Chief Financial Officer, Adobe Inc.	55	2024	•	•			
Laura G. Thatcher Retired Head of Executive Compensation Practice, Alston & Bird LLP	68	2015	•		Chair		•
Richard F. Wallman Retired Chief Financial Officer and Senior Vice President, Honeywell International Inc.	73	2007	•	Chair			•
Christopher Wright Director, Merifin Capital	66	1991	•	•	•		

AC = Audit Committee CC = Compensation Committee NGC = Nominating and Governance Committee EC = Executive Committee

CORPORATE GOVERNANCE

We strive to maintain effective corporate governance practices and policies, including:

Shareholder Outreach: We regularly engage our shareholders for feedback to learn their views on the Company's strategy and performance, ESG program, as well as any other governance matters of concern.

One-Year Terms for Directors: All of our directors serve one-year terms.

Independent Directors: All of our directors except our CEO are independent, as is each member of the Audit, Compensation, Executive, and Nominating and Governance Committees.

Independent Chair of the Board: Our Chair of the Board is independent.

Majority Voting Standards for Uncontested Director Elections: We require any incumbent director who fails to obtain a majority vote in uncontested elections to tender his or her resignation.

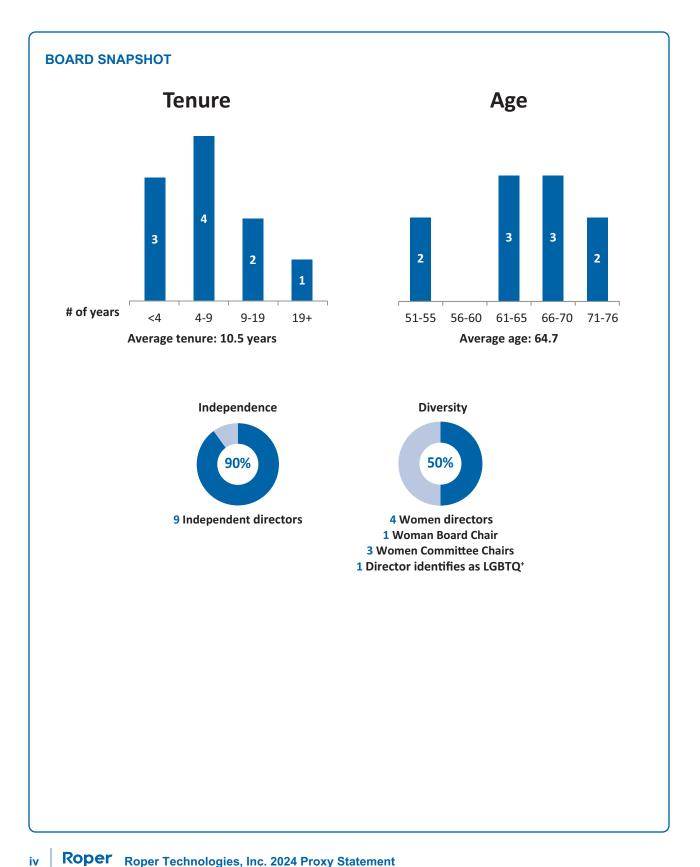
Proxy Access: In March 2016, we amended our By-laws to implement proxy access for eligible shareholders. Our proxy access provision permits a shareholder, or a group of up to 20 shareholders, that has owned at least 3% of our outstanding common stock continuously for at least three years to nominate and include in our proxy materials up to the greater of two directors or 20% of the number of our directors then in office, provided that the shareholders and the nominees satisfy the requirements set forth in the By-laws.

Shareholder Engagement: We highly value feedback from our shareholders. In addition to our traditional Investor Relations engagement efforts, we have had discussions with numerous shareholders on ESG topics including climate change, cybersecurity, data privacy, diversity and inclusion, and talent management. These discussions have been extremely helpful in identifying issues of importance to our investors as we evolve our ESG program. We also shared feedback received during these discussions with our Compensation Committee and Nominating and Governance Committee, informing their decision-making.

Anti-Hedging and Anti-Pledging Policy: We have both anti-hedging and anti-pledging policies.

Board Refreshment/Term Limits: The mandatory retirement age for directors joining the Board prior to 2020 is 80. Directors joining our Board after January 1, 2020 are required to retire upon the earlier of (i) the attainment of age 80, and (ii) the 15-year anniversary of the first annual shareholders meeting following the date the director joined the Board.





BUSINESS HIGHLIGHTS

We achieved another year of strong results in 2023 following the successful completion of our divestiture strategy: (1)

- Annual shareholder return of 26.9%, compared to a return of 26.3% for the S&P 500
- GAAP revenue increased 15% to \$6.18 billion and organic revenue increased 8%
- · GAAP net earnings were \$1.37 billion while adjusted EBITDA increased 16% to \$2.51 billion and adjusted EBITDA margin improved 20 basis points to 40.6%
- Adjusted operating cash flow increased 33% to \$2.07 billion and adjusted free cash flow increased 32% to \$1.96 billion
- We deployed \$2.1 billion of capital toward vertical software acquisitions, highlighted by Syntellis Performance Solutions, which was successfully combined with our Strata Decision Technology business
- Our annual dividend increased by 10%, increasing for the 31st consecutive year
- (1) This financial information is presented on a continuing operations basis and an adjusted (non-GAAP) basis. A reconciliation from non-GAAP financial measures to the most comparable GAAP measure and other related information is available in "Appendix A-Reconciliations."

COMPENSATION HIGHLIGHTS

The creation of shareholder value is the foundation and driver of our executive compensation program. Aspects of our program that closely align the compensation of our executive officers with the long-term interests of our shareholders include the following:

Pay for Performance: Almost all of our executive officer compensation is tied to pre-set, objective performance criteria and long-term shareholder value creation. In 2023, total direct compensation at target that was at risk and tied to stock price and performance objectives was 95% for our CEO, and 89% on average for our other named executive officers.

Performance-Based Equity: All restricted stock awards made to our executive officers are subject to satisfaction of performance criteria (no stock awards are solely time-based).

Double Trigger Vesting: "Double trigger" vesting of equity awards if a change in control occurs; no excise tax gross-ups for change-in-control payments.

Three Year Vesting for Equity Awards: Beginning in 2022, equity awards made to all named executive officers may vest only at the end of a three-year period. Previously only awards made to the CEO were subject to vesting at the end of a three-year period.

Stock Ownership Guidelines: Substantial share ownership and retention guidelines for our executive officers and non-employee directors.

Clawback Policy: We have a Nasdaq-compliant clawback policy to recoup certain erroneously paid cash and equity compensation.

Dividends Only on Shares Earned: Dividends on executive officers' restricted shares are paid only if the shares are earned.

Annual Bonus Caps: We have caps on annual bonuses to avoid an excessive short-term focus and potentially adverse risk-taking.



No Repricing: Repricing of stock options absent shareholder approval is prohibited.

ESG HIGHLIGHTS

We are committed to conducting business in an ethically and socially responsible manner. We are in the early stages of our long-term, committed ESG journey and have taken the following steps to enhance our ESG program:

ESG Program Development: In 2023, we continued to develop and enhance our ESG program. We expanded our data collection efforts to include Scope 3 emissions, and in 2024 we made a commitment to SBTi to develop and implement a near-term emission reduction target. As we continue to make progress, we are mindful of the differing ESG maturity profiles of our businesses and endeavor to foster cross-collaborative efforts to increase the maturity of the overall enterprise.

ESG Update Report: In April 2023, we published an ESG update report which included our Scope 1 and 2 emissions as well as water usage. In April 2024, we published a report that also included disclosure of our Scope 3 emissions for the first time.

PROPOSAL 1: ELECTION OF DIRECTORS

Our Certificate of Incorporation provides that the Board of Directors of the Company (the "Board of Directors" or the "Board") will consist of a number of members to be fixed, from time to time, by the Board of Directors, but not less than the minimum number required under Delaware law. The Board of Directors is currently comprised of ten directors who are elected on an annual basis.

Our Board unanimously recommended each incumbent director for reelection at the 2024 Annual Meeting. If reelected, the director nominees will serve until the 2025 Annual Meeting and until their successors have been duly elected and qualified. Certain information about our director nominees is set forth under "Board of Directors." This information includes the business experience, qualifications, attributes and skills that each individual brings to our Board.

Although not anticipated, if prior to the meeting a director nominee is unable to serve, the proxy will be voted for a substitute nominee selected by the Board of Directors or the Board may choose to reduce its size.

The Board of Directors recommends a vote "FOR" the election to the Board of Directors of each of the following director nominees:

Name	Age	Director Since	Independent	Primary Occupation
Shellye L. Archambeau	61	2018	Yes	Former Chief Executive Officer, MetricStream, Inc.
Amy Woods Brinkley	68	2015	Yes	Retired Chief Risk Officer, Bank of America Corp.
Irene M. Esteves	65	2021	Yes	Former Chief Financial Officer, Time Warner Cable Inc.
L. Neil Hunn	52	2018	No	President and Chief Executive Officer, Roper Technologies, Inc.
Robert D. Johnson	76	2005	Yes	Chairman, Spirit AeroSystems Holdings, Inc.
Thomas P. Joyce, Jr.	63	2021	Yes	Retired President and Chief Executive Officer, Danaher Corporation
John F. Murphy	55	2024	Yes	Former Executive Vice President and Chief Financial Officer, Adobe Inc.
Laura G. Thatcher	68	2015	Yes	Retired Head of Executive Compensation Practice, Alston & Bird LLP
Richard F. Wallman	73	2007	Yes	Retired Chief Financial Officer and Senior Vice President, Honeywell International Inc.
Christopher Wright	66	1991	Yes	Director, Merifin Capital



BOARD OF DIRECTORS

Nominee Information

for terms expiring at the 2025 Annual Meeting



Shellye L. Archambeau

Former Chief Executive Officer, MetricStream, Inc.

Ms. Archambeau is the former Chief Executive Officer of MetricStream, Inc., a global provider of governance, risk, compliance and quality management solutions to organizations across diverse industries. She served

in this role from the time she joined MetricStream in 2002 until 2018. Prior to joining MetricStream, Ms. Archambeau served as Chief Marketing Officer and Executive Vice President of Sales for Loudcloud, Inc., a provider of Internet infrastructure services; Chief Marketing Officer of NorthPoint Communications, a provider of local data network services; and President of Blockbuster, Inc.'s e-commerce division, where she launched the entertainment retailer's first online presence. Before she joined Blockbuster, Ms. Archambeau held domestic and international executive positions during a 15-year career at IBM Corporation. Ms. Archambeau has served as director of Okta, Inc., a provider of identity management solutions, since 2018, and Verizon Communications, Inc., since 2013. She has previously served as a director of Nordstrom, Inc., a leading fashion retailer.

Director Since 2018 Independent Age 61 Committees:

- Nominating and Governance (Chair)
- Executive

Current Public Directorships:

- Okta, Inc.
- Verizon Communications, Inc.

- Executive leadership and management experience
- Software, technology and e-commerce
- Cybersecurity experience
- Developing and marketing emerging technology software applications and solutions
- Innovation, digital media and communications
- Building and scaling consumer and B2B businesses in the technology industry
- Entrepreneurial perspective
- Public company board experience



Amy Woods Brinkley Founder, AWB Consulting, LLC

Ms. Brinkley is the founder, owner and manager of AWB Consulting, LLC, an executive advising and risk management consulting firm. Ms. Brinkley served as Chief Risk Officer for Bank of America Corporation from

2002 until her retirement in 2009, after more than 30 years with the company. Prior to 2002, she served as President of Bank of America's Consumer Products division and was responsible for the credit card, mortgage, consumer finance, telephone, and e-commerce businesses. During her employment at Bank of America, Ms. Brinkley also held the positions of Executive Vice President and Chief Marketing Officer overseeing the company's Olympic sponsorship and its national rebranding and name change. Ms. Brinkley has served as director of TD Bank Group, since 2010. Ms. Brinkley also serves as a director of TD Bank Group's subsidiaries: TD Group US Holdings, LLC, TD Bank US Holding Company, TD Bank, NA, and TD Bank, USA. In addition, she served as a director of Carter's Inc., a branded marketer in North America of apparel and related products exclusively for babies and young children, from 2010 to 2021. She also served as a Commissioner for Atrium Health, a non-profit hospital network from 2001 to 2019 and as a Trustee for the Princeton Theological Seminary from 2002 to 2019.

Director Since 2015 Independent Age 68 **Committees:**

- Compensation
- Nominating and Governance
- Executive (Chair)

Current Public Directorships:

TD Bank Group

Key Qualifications & Expertise:

- Executive leadership and management experience
- Risk management and controls
- · Financial reporting rules and regulations and audit procedures
- Broad-based knowledge of banking and financial services
- Marketing and e-commerce
- Mergers and acquisitions
- Corporate governance
- Public company board experience
- Talent and team development



Irene M. Esteves

Former Chief Financial Officer, Time Warner Cable Inc.

Ms. Esteves most recently served as Executive Vice President and Chief Financial Officer of Time Warner Cable Inc. from July 2011 to May 2013. She previously served as Executive Vice President and Chief Financial

Officer of XL Group plc and prior to that position, Ms. Esteves was Executive Vice President and Chief Financial Officer of Regions Financial Corporation. Ms. Esteves has served as a director of KKR Real Estate Finance Trust Inc. since 2018 and Spirit AeroSystems Holdings, Inc. since 2015. In the last five years, Ms. Esteves also served as director of Aramark, and R.R. Donnelly & Sons Company.

Director Since 2021 Independent Age 65 **Committees:**

- Audit
- Nominating and Governance

Current Public Directorships:

- KKR Real Estate Finance Trust Inc.
- Spirit AeroSystems Holdings, Inc.

- Executive Leadership and management experience
- Finance and accounting expertise
- Multi-industry perspective
- Global business experience
- Mergers and acquisitions
- Risk management and controls
- Public company board experience
- Talent and team development





L. Neil Hunn

President and Chief Executive Officer, Roper Technologies, Inc.

Prior to being named President and Chief Executive Officer in August 2018, Mr. Hunn served as Executive Vice President and Chief Operating Officer from 2017

to 2018. Mr. Hunn also served as Group Vice President of Roper's medical segment from 2011 to 2018 and helped drive significant growth in the Company's medical technology and application software businesses. In addition to his operating responsibilities at Roper, Mr. Hunn led the execution of the majority of the company's capital deployment since joining Roper. Prior to joining Roper, Mr. Hunn served 10 years at MedAssets, Inc. an Atlanta-based SaaS company, during which time he served in a variety of roles including as Executive Vice President and Chief Financial Officer and as President of its revenue cycle technology businesses. He successfully led MedAssets' initial public offering and the execution of several M&A transactions. Mr. Hunn also held roles at CMGI, Inc. an incubator of Internet businesses, and Parthenon Group, a strategy consulting firm. Mr. Hunn has been a director of Deere & Company, a global leader in the delivery of agricultural, construction, and forestry equipment, since 2023.

Director Since 2018 Age 52

Current Public Directorships:

Deere & Company

Key Qualifications & Expertise:

- Executive leadership and management experience
- Deep understanding of organization
- Software and technology expertise
- Strategic focus and planning
- Global industry and operational experience
- Mergers and acquisitions, capital markets
- Management development and understanding of business challenges and opportunities
- Healthcare experience
- Provides key leadership and guidance for the Company's growth



Robert D. Johnson

Chairman, Spirit AeroSystems Holdings, Inc.

Mr. Johnson was Chief Executive Officer of Dubai Aerospace Enterprise Ltd., a global aerospace engineering and services company, from August 2006 to December 2008. Mr. Johnson also served as Chairman of

Honeywell Aerospace, a leading global supplier of aircraft engines, equipment, systems and services, from January 2005 to January 2006, and as its President and Chief Executive Officer from 1999 to 2005. Mr. Johnson similarly served as President and Chief Executive Officer for Honeywell Aerospace's predecessor, AlliedSignal, Inc. an aerospace, automotive and engineering company. He also held management positions with AAR Corporation, a provider of aviation and expeditionary services to the global commercial, government and defense aviation industries, and GE Aviation, an aircraft engine supplier. Mr. Johnson has served as Chairman of the Board for Spirit AeroSystems Holdings, Inc., a global leader in aerostructures design and manufacturing, since 2006 and as a director of Spirit Airlines, Inc., since 2010.

Director Since 2005 Independent Age 76

Committees:

- Compensation
- Nominating and Governance

Current Public Directorships:

- Spirit AeroSystems Holdings, Inc.
- Spirit Airlines, Inc.

- Executive leadership and management experience
- Manufacturing, supply chain, engineering and production
- Mergers and acquisitions
- Global business, industry, and operations experience
- Extensive business acumen
- Public company board experience, including governance and executive compensation expertise
- Talent and team development



Thomas P. Joyce, Jr.

Retired President and Chief Executive Officer, **Danaher Corporation**

Mr. Joyce served as Danaher Corporation's President and Chief Executive Officer from September 2014 to September 2020. He also served as a senior advisor to

Danaher from September 2020 to February 2021. Mr. Joyce joined Danaher in 1989 and served in leadership positions in a variety of different functions and businesses before his promotion to President and Chief Executive Officer. Mr. Joyce also served as a director of Danaher from 2014 to 2020.

Director Since 2021 Independent Age 63 **Committees:**

- Audit
- Compensation

Key Qualifications & Expertise:

- Executive Leadership and management experience
- Multi-industry perspective
- Mergers and acquisitions
- Finance and accounting expertise
- Global business, industry, manufacturing and operations experience
- Business strategy expertise
- Risk management and controls
- Management development and understanding of global challenges and opportunities



John F. Murphy

Former Executive Vice President and Chief Financial Officer, Adobe Inc.

Mr. Murphy served as the Executive Vice President and Chief Financial Officer of Adobe Inc., a multinational computer software company, from April 2018 until

October 2021, and served as Adobe's Senior Vice President, Chief Accounting Officer and Corporate Controller from March 2017 until April 2018. Prior to joining Adobe, Mr. Murphy served as Senior Vice President, Chief Accounting Officer and Corporate Controller of Qualcomm Incorporated from September 2014 to March 2017. He previously served as Senior Vice President, Controller and Chief Accounting Officer of DIRECTV Inc. from November 2007 to August 2014, and Vice President and General Auditor of DIRECTV from October 2004 to November 2007. Prior to joining DIRECTV he worked at several global companies, including Experian, Nestle, and Atlantic Richfield (ARCO), in a variety of finance and accounting roles. Mr. Murphy also serves as a director of Pure Storage, Inc., a provider of advanced data storage technology and services, and LegalZoom.com, Inc., a leading online platform for business formation and related services in the United States.

Director Since 2024 Independent Age 55

Committees:

Audit

Current Public Directorships:

- LegalZoom.com, Inc.
- Pure Storage, Inc.

- Executive Leadership and management experience
- Finance and accounting expertise
- Multi-industry perspective
- Global business experience
- Mergers and acquisitions
- Risk management and controls
- Software and technology experience
- Cybersecurity experience
- Public company board experience
- Talent and team development



Laura G. Thatcher

Retired Head of Executive Compensation Practice, Alston & Bird LLP

Ms. Thatcher retired in December 2013 after 33 years of legal practice at Alston & Bird LLP, where she developed and led the firm's executive compensation

practice for 18 years and served as special executive compensation counsel to many U.S. and international publicly traded companies. Ms. Thatcher coauthored the Compensation Committee Handbook, 3rd edition (John Wiley & Sons, 2008), which serves as a guidebook for executive compensation strategies and practices, addressing a full range of functional issues facing compensation committees of public companies, including organizing, planning, compliance, and sound corporate governance. Ms. Thatcher served on the Board of Directors of Batson-Cook Company, a regional commercial construction and development company, from 1994 to 2007. She also served on the Board of Directors of The Atlanta Legal Aid Society, Inc., from 2008 to 2014, and was a Past Chair of the Advisory Board of the Certified Equity Professional Institute (CEPI) of Santa Clara University and was on the Board of Review for a special project sponsored by CEPI that provided universally accepted industry guidance regarding areas of risk and appropriate controls in equity compensation.

Director Since 2015 Independent Age 68

Committees:

- Compensation (Chair)
- Executive

Key Qualifications & Expertise:

- Executive compensation expertise
- Organizational development
- Senior leadership and management experience
- Corporate governance
- Mergers and acquisitions
- Talent and team development



6

Richard F. Wallman

Retired Chief Financial Officer and Senior Vice President, Honeywell International Inc.

Mr. Wallman served as the Chief Financial Officer and Senior Vice President of Honeywell International Inc., a diversified industrial technology and manufacturing

company, and its predecessor AlliedSignal, Inc., from 1995 until his retirement in 2003. Mr. Wallman has also served in senior financial positions with IBM Corporation and Chrysler Corporation. Mr. Wallman has served as a director of CECO Environmental Corp., a global air quality and fluid handling company, since 2021, and Charles River Laboratories International, Inc., a provider of laboratory services for the pharmaceutical, medical device and biotechnology industries, since 2011. In the last five years, Mr. Wallman served as a director of Wright Medical Group N.V., a global medical device company, Boart Longyear Ltd., a global mineral exploration company, Extended Stay America, Inc., a hospitality and lodging company, and SmileDirectClub, Inc., an oral care company.

Director Since 2007 Independent Age 73

Committees:

- Audit (Chair)
- Executive

Current Public Directorships:

- CECO Environmental Corp.
- Charles River Laboratories International, Inc.

- Executive leadership and management experience
- Finance and accounting expertise
- Multi-industry perspective
- Global business, industry, manufacturing and operations experience
- Mergers and acquisitions
- Risk management and controls
- Management development and understanding of global challenges and opportunities
- Public company board experience



Christopher Wright

Director, Merifin Capital

Mr. Wright is a board member of Merifin Capital, a single family investment company based in Europe. Until 2003 he was a Group Management Board

Member of Dresdner Kleinwort, part of Allianz SE, and was CEO of its global alternative assets division working from NYC/Frankfurt/London. He has sat on the boards of publicly listed companies in Europe and the USA, and of private companies in Brazil, South Africa, India and China. Until 2023, he was Chairman of Kestrel Partners, a UK public equities asset management company focused on B2B software investing. He is currently a director of GP Investments Ltd., a listed European company and a former director of Spice Private Equity A.G. He previously served as a director of Yatra Ltd. (Euronext) from 2010 to 2018. He is Hon. Fellow, Corpus Christi College, University of Oxford, sitting also on its Endowment Board, and is a director of the Sutton Trust, an educational charity, among other pro bono activities.

Director Since 1991 Independent Age 66

Committees:

- Audit
- Compensation

Current Public Directorships:

 GP Investments Limited (Luxembourg)

- Executive and management experience
- Global public and private company board experience
- Finance and accounting expertise
- Mergers, acquisitions, and private equity investing/fund management
- In-depth knowledge of the Company
- Broad experience in technology, software and healthcare sectors
- Cybersecurity expertise
- Understanding of global challenges, risk and opportunities



CORPORATE GOVERNANCE

Corporate Governance Guidelines

Our Board is committed to maintaining high standards of ethical business conduct and sound corporate governance practices and policies. Our Corporate Governance Guidelines reflect our Board of Directors' commitment to monitoring the effectiveness of the Board and its committees in exercising their responsibilities.

Code of Conduct

Our Code of Conduct (the "Code of Conduct") addresses the professional, honest and transparent conduct of our directors, officers and employees. The Code of Conduct also addresses conflicts of interest, disclosure processes, compliance with laws, rules, and regulations (including insider trading laws), corporate opportunities, confidentiality, fair dealing, and protection and proper use of Company assets. The Code of Conduct encourages the reporting of any illegal or unethical behavior. Any amendments to, or waivers of, the Code of Conduct will be disclosed on our website promptly following the date of such amendment or waiver as required by law. Copies of the Code of Conduct may be obtained in print without charge upon written request by any stockholder to the Company's office at 6496 University Parkway, Sarasota, Florida 34240.

Director Independence

Our Corporate Governance Guidelines require that a majority of our directors qualify as "independent," as defined by the listing standards of Nasdaq. As required by these director independence standards, our Board reviewed and analyzed the independence of each director earlier this year to determine whether any particular relationship or transaction involving any director, or any of that director's affiliates or immediate family members, was inconsistent with a determination that the director is independent for purposes of serving on our Board of Directors and its committees. During this review, our Board examined transactions and relationships between directors or their affiliates and immediate family members and Roper and/or Roper's management. As a result of this review our Board affirmatively determined that all directors are independent, except for Mr. Hunn, and that each member of the Audit, Compensation, and Nominating and Governance Committees is independent under applicable Nasdaq and Securities and Exchange Commission ("SEC") rules for purposes of serving on such committees.

Nominating Process

The Nominating and Governance Committee, acting under its charter, determines the desired skills, abilities, judgment, diversity (including gender, race and ethnicity as well as background and experience) and other criteria deemed appropriate for service as a director and is responsible for recommending new director candidates and renomination of incumbent directors based on those criteria, which include but is not limited to:

- · high personal and professional ethics;
- integrity and values;
- · knowledge of our business environment;
- sound judgment and analytical ability;
- skills and experience in the context of the needs of our Board;
- breadth of business experience and diversity of perspective; and
- whether the candidate meets the applicable independence requirements under Nasdaq and SEC rules.

Our Board's process for identifying and evaluating potential director nominees includes soliciting recommendations from our directors and engaging a third party to assist in identifying potential director nominees when a Board position becomes available. Our Board ensures that diverse candidates are included in the pool of candidates from which it considers possible new director candidates and will continue to ensure ethnically, racially and/or gender diverse candidates are identified and interviewed during the search process.

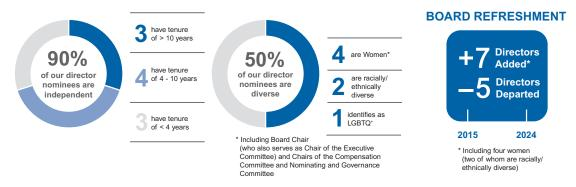
Neither the Board of Directors nor the Nominating and Governance Committee has a specific policy regarding consideration of shareholder director nominees. Shareholder nominees submitted pursuant to the requirements set forth in the By-laws will be considered under the same criteria that are applied to other candidates. A shareholder of record who nominates a director candidate must provide a notice along with the additional information and materials required by our By-laws. See "Information Regarding the 2025 Annual Meeting of Shareholders" for additional information regarding nominating director candidates.

BOARD SNAPSHOT

Skills and	Expert	ise									
	Archambeau	Brinkley	Esteves	Hunn	Johnson	Joyce	Murphy	Thatcher	Wallman	Wright	
Executive Leadership Experience											
Financial and Accounting Expertise											
Corporate Governance Experience											
Decentralized Operating Model Experience											
Software/Technology Industry Experience											
Cybersecurity Experience											
Healthcare Industry Experience											
Capital Deployment Experience											
Organizational Development/Talent Management Experience											
Risk Management Experience											
Strategic Planning Experience											
Background a	and Div	ersit	у								
Years on the Board	6	9	3	6	19	3	0	9	17	33	
Age	61	68	65	52	76	63	55	68	73	66	
Gender	F	F	F	М	М	М	М	F	М	Μ	
African American/Black											
Hispanic/Latinx											
White											
Board Diversity Matrix	(as of <i>l</i>	April	26, 2	024)							
Total Number of Directors = 10							Fen	nale	Ма	ale	
Part I: Gender Identity											
Directors								4		6	
Part II: Demographic Background											
African American or Black											
Hispanic or Latinx											
White							2	2	(6	
LGBTQ+									-		



CORPORATE GOVERNANCE (CONTINUED)



Limitations on Outside Board Service

Following the Annual Meeting, the Board intends to amend the Company's Corporate Governance Guidelines to limit the number of other public company boards on which a Company director may serve. The amendment will specify that directors may serve on the board of directors of other public companies but are required to limit such service to boards of no more than three public companies in addition to the Company's Board. Additionally, directors who also serve as the Chief Executive Officer of a public company are expected to serve on no more than one other public company board of directors in addition to the Company's Board.

Proxy Access

Our By-laws enable a shareholder, or a group of up to twenty shareholders, owning 3% or more of the Company's outstanding common stock continuously for at least three years to nominate and include in our proxy materials up to the greater of two directors or 20% of the number of our directors then in office, provided that the shareholders and the nominees satisfy the requirements set forth in the By-laws.

Review and Approval of Related Person Transactions

The Audit Committee is responsible for reviewing and approving, as appropriate, all transactions with related persons. Although we have not adopted written procedures for reviewing related person transactions, we will review any relationship or transaction in which the Company and our directors, executive officers or their immediate family members are participants to determine whether such persons have a direct or indirect material interest. There were no related person transactions during 2023.

Shareholder Communications

Shareholders or other interested parties may send written communications to our Board of Directors or non-management Board members in care of the Corporate Secretary to the address set forth below.

This process is also set forth on our website at *www.ropertech.com*. All communications will be kept confidential and promptly forwarded to the appropriate director. Items unrelated to a director's duties and responsibilities as a Board member may be excluded by the Corporate Secretary, including, without limitation: solicitations and advertisements; junk mail; product-related communications; job referral materials such as resumes; surveys; and material that is determined to be illegal or otherwise inappropriate. The director to whom such information is addressed is informed that the information has been removed, and that it will be made available to such director upon request.

Our Corporate Governance Guidelines. Code of Conduct, Director Independence Standards, and By-laws are available on our website at www.ropertech.com/governance-documents. Requests for copies of these documents or of the full text of the provision regarding director candidate By-law nominations and communications to our Board of Directors or non-management Board members should be addressed to:

> Roper Technologies, Inc. 6496 University Parkway Sarasota, Florida 34240 Attention: Corporate Secretary

ENVIRONMENTAL, SOCIAL, AND GOVERNANCE

We endeavor to conduct our business in an ethically and socially responsible manner. We also recognize the importance of these topics with our current and potential future shareholders, customers, and employees. In April 2024, we published our third ESG report. The report builds upon our prior disclosures, and for the first time, includes our Scope 3 emissions.

Although Roper's operating and governance structure is highly decentralized, our goal is to provide an environment and governance system that enables each business to further improve over time. This includes not only our financial performance, but our performance in other areas such as climate change, human rights and diversity, equity, and inclusion. Our businesses are expected to improve each year in these areas, and we afford our leaders latitude to develop programs to drive the expected performance improvement in ESG and meet the needs of their respective stakeholders.

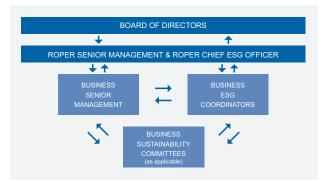
ESG Strategy and Roadmap

Our strategic, collaborative approach to identifying and addressing our most impactful ESG areas has enabled us to continue to make progress in better understanding how we, together with our operating businesses, can make the most significant, positive impact.

We have developed an ESG Roadmap to help us identify our priorities, engage our businesses, and articulate the next steps in building our program. As part of our ESG Roadmap, we: (i) collected and disclosed our Scope 3 emissions; and (ii) made a commitment to the Science Based Target initiative (SBTi) to set a near-term science-based emission reduction target. We also continue to enhance our disclosures to the CDP to reflect the evolution and development of our ESG program.

Given the highly decentralized operating model of our company, and the diversity in size and industry of our operating businesses, we envision making progress by empowering each of our businesses to focus on the unique needs of their respective stakeholders while providing a common structure for strategic and collaborative development.

Our Chief ESG Officer oversees our ESG program and each of our businesses has appointed an ESG Coordinator to support continued progress along our ESG Roadmap. The coordinators serve an essential role as we sustain the momentum generated from our collective ESG effort. Our ESG governance structure is set forth below:



Approach to ESG

In developing our ESG strategy, our priority was to align with existing Roper operating principles. Our method of management recognizes the diversity of our businesses and allows and encourages their respective strengths and areas of opportunity to develop organically.

We intend to maintain our unique operational approach and allow our businesses to operate under our decentralized governance structure (and determine the methods for improving performance), while we provide encouragement, support, and assistance on ESG matters. To aid this effort, we engaged a third-party sustainability consultant to supplement the efforts of Roper's ESG team and to provide technical expertise with respect to greenhouse gas reporting.

ESG Material Aspects

In 2023, we updated our materiality assessment by referencing benchmarking analyses, investor and management interview insights, policy gap analyses, and engagement with our businesses.

Our material ESG topics will guide us in enhancing the transparency of our ESG disclosures across our businesses. We will also be able to better meet the increasing investor interest in ESG data and information, allowing us to enhance our status as a superior long-term investment. Our material ESG topics are:

- Data Privacy and Cybersecurity
- Energy and Emissions
- Enhancing Customer Experience and Customer Environmental Impact



- Strategic Talent: Attraction, Development, and Retention
- Diversity, Equity, Inclusion, and Belonging
- Corporate Governance
- · Ethics and Compliance
- · Human Rights

The ESG Road Ahead

Though we have progressed through the beginning stages of our ESG efforts, we understand that we still have work ahead of us. However, we remain confident in our ability to continue to drive improvement across the enterprise and meet the expectations of our stakeholders as our program matures. In 2024, we plan to:

- · Continue our engagement with stakeholders
- · Refine and improve our data collection efforts
- Commence the process with the SBTi to set a near-term science-based emission reduction target
- Assist operating businesses with their individual ESG efforts

For more information on Roper's approach to ESG and our programs, see our 2023 ESG Report available on our website. The information contained on, or available through, our website is not incorporated by reference in this Proxy Statement.

BOARD COMMITTEES AND MEETINGS

Our Board of Directors held seven meetings in 2023. All directors on the Board during 2023 attended more than 75 percent of the total Board and committee meetings to which they were assigned.

Our Board has not implemented a formal policy regarding director attendance at the Annual Meeting of Shareholders, but encourages all directors to attend. All of our directors attended the 2023 Annual Meeting of Shareholders.

Board Leadership Structure

Ms. Brinkley became the Independent Board Chair in June 2021. Ms. Brinkley's in-depth knowledge of our Company and deep expertise in risk management allows her to effectively identify strategic priorities, lead Board discussions, and oversee the execution of our Company's strategy and business plans. The non-management directors meet in executive session as frequently as they wish, but at least five times a year. The Independent Chair of the Board presides over these executive sessions.

Effective Board Processes

As a result of our Board structure and processes, our directors are actively involved in overseeing the strategy, business, and affairs of our Company, including our transformation to a diversified technology company. Our Board meetings typically extend over several days, with directors monitoring the existing portfolio of businesses and analyzing and carefully examining with management the different ways Roper can invest for future growth, both internally and through acquisitions. Between scheduled Board meetings, our directors continue their discussions with management and each other, enabling our Company to draw from their knowledge and expertise. Our directors are involved in our corporate strategy and must keep abreast of the issues encountered by our diverse global business operations.

The Board, including its Nominating and Governance Committee, has an effective Board recruitment and evaluation process that facilitates bringing together a group of directors who complement each other and collectively provide oversight of management in ways that include challenging and discussing different perspectives.

Executive Succession Planning

Our Board recognizes the importance of effective leadership to our Company's success and is actively engaged and involved, on a continual basis, in succession planning on both a long-and short-term basis. Our Company's operating unit executives, who have responsibility for their respective businesses, but no "enterprise-wide" responsibilities, provide a broad and deep talent resource that is key to our executive succession planning.

Risk Oversight

Our Board has overall responsibility for the oversight of risk management at our Company, which it generally carries out through Board committees. However, several categories of risk management, such as cybersecurity and data privacy, are overseen by our full Board. Our General Counsel informs each committee and the Board of relevant legal and compliance issues, and each committee also has access to our Company's outside counsel or any other outside advisor when they deem it advisable. Each of these committees along with our management team, which is responsible for the implementation of the process to identify, manage and monitor risks, keeps the entire Board regularly apprised of the different risks associated with our Company.

- The Audit Committee oversees financial risk, including such factors as liquidity, credit, currency exchange, interest rates and market conditions, through review and discussion with management, and monitors our Company's risk management practices. It meets regularly with our independent auditors together with our Chief Compliance Officer, and our Vice President of Financial Audit Services, both of whom report directly to the Audit Committee. In addition to financial risk, the Audit Committee also reviews and discusses other risks that relate to our business activities and operations.
- The Compensation Committee, in overseeing risk associated with compensation programs and practices, has directly retained its own independent compensation consultant, and meets periodically with management to discuss current issues.
- The Nominating and Governance Committee monitors the compliance of our corporate governance practices and policies with applicable requirements and evolving developments.

Cybersecurity and Data Privacy

Our Board of Directors has not delegated responsibility for cybersecurity matters or data privacy matters to a committee. Rather, the Board believes that due to the importance and continually evolving nature of cybersecurity threats and data privacy obligations, all members of the Board should participate in the oversight of the topics. As a result,



the Board is briefed on cybersecurity matters and data privacy matters at each regularly scheduled Board meeting by management. Roper's Vice President of Financial Audit Services also periodically briefs the Audit Committee on cybersecurity matters and related risks.

Roper has also established a Cyber Disclosure Committee chaired by the Vice President of Cybersecurity to track and evaluate cybersecurity incidents and to assess their potential impact on the organization. This process builds upon Roper's Cybersecurity Incident Response Plan ("CSIRP") and provides a framework for Roper management to monitor potentially material cyber incidents. The Cyber Disclosure Committee reports its activities and findings, as appropriate, to the Chief Executive Officer, Chief Financial Officer, Principal Accounting Officer, and General Counsel, and, if appropriate, to the Board of Directors.

Roper maintains a global Cybersecurity Program that outlines required cybersecurity controls for all Roper businesses. Given the decentralized nature of Roper's operating model, day-to-day management and implementation of the Cybersecurity Program and deployment of the program's cybersecurity controls are managed locally by each of Roper's 28 business units. In addition, because Roper's businesses generally operate independently and maintain separate infrastructure and systems, the risk of an enterprise-wide cybersecurity incident is somewhat reduced.

While cybersecurity technologies and implementation may differ based on the needs and risk profile of each individual business, Roper has also implemented cyber tools and managed services to centrally monitor certain aspects of the Cybersecurity Program. The Cybersecurity Program is supervised by Roper's Vice President of Cybersecurity, who has related experience including cybersecurity, IT, Cloud, and Security Compliance.

Roper deploys cybersecurity practices and tools across all of its businesses to protect data, maintain resilient operations, and limit the impact of cybercrime. We deploy a Managed Detection and Response ("MDR") solution across all of our business units and our corporate infrastructure that is designed to address the detection, response, and remediation effectiveness of cybersecurity threats. This solution is intended to provide real-time visibility of the endpoint footprint across the enterprise, including patch management and vulnerabilities, device encryption, and cybersecurity threats and detections.

Roper performs cybersecurity risk assessments to assess compliance with mandated cybersecurity controls and to assess the likelihood and impact of specific cyberattacks. Cybersecurity risk assessments are periodically performed to assess the internal compliance with cybersecurity strategy and implementation of cybersecurity controls. Areas identified for enhancement and improvement are monitored and tracked to remediation by the Roper Cyber team, including the Vice President of Cybersecurity.

We maintain a centralized incident response process with a forensic partner on retainer. In addition, we have cybersecurity insurance policies in place. Roper maintains a CSIRP, which requires each Roper business to designate a Cybersecurity Incident Response Team (CSIRT) that is responsible for receiving, reviewing, and responding to cybersecurity incident reports and activities. Cybersecurity incidents are required to be promptly reported to Roper, and such incidents and their resolution are then closely monitored by Roper's cybersecurity team. We work on security awareness with our employees throughout the year with cybersecurity training and simulated phishing campaigns to better identify and report unusual behavior and to mitigate the likelihood and impact of possible incidents.

Board Committees

Our Board has four standing committees: Audit, Compensation, Nominating and Governance, and Executive. All four committees operate under written charters, copies of which can be obtained upon request from the Corporate Secretary or viewed on Roper's website (*www.ropertech.com/governancedocuments*). Each committee reviews its charter annually and reports its activities to the full Board on a regular basis. The current committee memberships are set forth below.

Director	Audit	Compensation	Nominating and Governance	Executive
Shellye L. Archambeau			Chair	•
Amy Woods Brinkley		٠	٠	Chair
Irene M. Esteves	٠		٠	
Robert D. Johnson		٠	٠	
Thomas P. Joyce, Jr.	•	٠		
John F. Murphy	•			
Laura G. Thatcher		Chair		٠
Richard F. Wallman	Chair			٠
Christopher Wright	•	٠		

Audit Committee: 13 Meetings Held in 2023

The Audit Committee assists our Board in its oversight of the quality and integrity of our financial statements, our structure for compliance with legal and regulatory requirements, and the performance of our internal audit functions. The Board has determined that based upon their extensive background and expertise. Ms. Esteves and Messrs. Joyce, Murphy, Wallman and Wright meet the criteria of an "audit committee financial expert" under SEC rules. The Board has determined that all Audit Committee members meet the heightened independence standards under Nasdag and SEC rules applicable to audit committees and satisfy the Nasdag standard of financial literacy, having accounting and related financial management expertise.

Pursuant to its charter, the Audit Committee has the authority and responsibility to:

- appoint, compensate, retain and oversee the independent registered public accounting firm engaged by us; approve all audit engagement fees and terms, as well as pre-approve all non-audit engagements; and ensure that the independent auditors remain independent and objective;
- review the appointment and replacement of the Vice President of Financial Audit Services, who provides the Audit Committee with significant reports to management and management's responses thereto;
- consider any reports or communications submitted by the independent auditors relating to our financial statements, policies, processes or determinations;

- meet with management, the independent auditors and others to discuss matters relating to the scope and results of any audit, the financial statements, and changes to any auditing or accounting principles, policies, controls procedures or practices;
- review any major issues regarding accounting principles and financial statement presentations, including significant changes in the selection or application of accounting principles, and major issues as to the adequacy of our internal controls, analyses regarding significant financial reporting issues and judgments made in connection with the preparation of the financial statements, and the effects of regulatory and accounting initiatives;
- review significant risks and exposures and the steps taken to monitor and minimize such risks;
- establish procedures for the receipt, investigation and resolution of complaints received by Roper regarding accounting, internal accounting controls or auditing matters, and for the confidential, anonymous submission by employees of concerns regarding questionable accounting or auditing matters; and
- prepare reports and disclosures required to be included in this Proxy Statement, including the "Audit Committee Report" below.

Compensation Committee: 5 Meetings Held in 2023

The Compensation Committee administers our executive incentive compensation programs and determines annual salary levels and incentive



compensation awards for our executive officers. The Board has determined that all Compensation Committee members meet the heightened independence standards under Nasdag and SEC rules committees. applicable to compensation The Compensation Committee also, at the direction of the Board, periodically reviews and determines the form and amounts of director compensation. The Compensation Committee may delegate its duties and responsibilities to a sub-committee of the Committee and has the authority to retain its own compensation consultants. Additional information regarding the Compensation Committee's processes and procedures for the consideration and determination of executive compensation is set forth below in this Proxy Statement under "Compensation Discussion and Analysis."

Pursuant to its charter, the Compensation Committee has the authority and responsibility to:

- annually review and approve corporate goals and objectives relevant to our CEO's compensation and based on that evaluation, determine and approve our CEO's compensation, including salary, bonus, incentive and equity compensation;
- annually review performance and approve compensation, including salary, bonus, incentive and equity compensation for our executive officers;
- grant awards and otherwise make determinations under our equity, incentive, retirement, and deferred compensation plans, to the extent provided in such plans;
- determine performance goals and certify whether performance goals have been satisfied for incentive plans containing performance criteria;
- periodically review and make recommendations to the Board concerning our equity, incentive, retirement, and deferred compensation plans;
- review risks associated with compensation and assess those reasonably likely to have a material adverse effect on the Company;
- periodically review and determine the form and amounts of director compensation; and
- review and discuss with management the Compensation Discussion and Analysis disclosure regarding named executive officer compensation included in our annual Proxy Statement.

Nominating and Governance Committee: 5 Meetings Held in 2023

The Nominating and Governance Committee assists our Board in identifying individuals qualified to become directors, determining the size and composition of our Board and its committees, developing and implementing corporate governance guidelines, evaluating the qualifications and independence of directors on a periodic basis, and evaluating the overall effectiveness of our Board and its committees.

Pursuant to its charter, the Nominating and Governance Committee has the authority and responsibility to:

- evaluate a candidate's qualification based on a variety of factors, including such candidate's integrity, reputation, judgment, knowledge, and diversity (including gender and ethnicity as well as background and experience) as well as our Board's needs;
- recommend qualified individuals for Board membership, including individuals suggested by directors and/or shareholders;
- periodically review the size and responsibilities of our Board and its committees and recommend changes to our Board;
- annually review and recommend committee slates and additional committee members to our Board as needed;
- periodically review the Company's ESG strategy, initiatives and policies and receive updates on significant ESG activities;
- review, together with the full Board, the Company's programs for the development and management of human capital, including programs for the promotion of diversity and inclusion;
- annually review the Company's Compliance Program and discuss potential revisions to the Company's Code of Conduct;
- develop and recommend to our Board a set of corporate governance guidelines and periodically review such guidelines and propose changes to our Board; and
- develop and recommend to our Board an annual self-evaluation process for our Board and its committees and administer and oversee the evaluation process.

Executive Committee: No Meetings Held in 2023

The Executive Committee has the authority to exercise all powers of the Board between regularly scheduled Board meetings.

DIRECTOR COMPENSATION

Compensation for our non-employee directors is governed by our Director Compensation Plan, which is a sub-plan of our 2021 Incentive Plan. The Director Compensation Plan permits recognition of the Board's instrumental contribution to Roper's long-term success and creation of superior shareholder value. Over the past 15 years, our shareholders have earned a cumulative 1273.7% return - more than two times that of the S&P 500's 610.8% return. Compensation paid to our directors reflects the significant time commitment and effort associated with serving on our Board, including participation in a minimum of 15 days of Board meetings each year, in addition to numerous Committee meetings throughout the year. These time commitments, together with our focus on capital deployment for software and technology enabled product companies, and continual market developments present unique challenges to recruiting individuals capable of adding value to our high-growth, asset-light, diversified enterprise. Despite these challenges, in the past nine years, we have added six new independent directors to the Board bringing needed key skills, strengths and capabilities to the Board while increasing its level of gender and ethnic diversity. Going forward, the Board will continue to insist on the high standards of qualifications that are in place.

Consistent with Roper's long-standing "pay-for-performance" philosophy, the Director Compensation Plan ties director compensation directly to the Company's stock performance, closely aligning the financial interests of our directors with those of our shareholders. Directors receive limited cash retainers and no perquisites (such as deferred compensation benefits), and instead receive a higher percentage of their compensation in shares of Company stock. The compensation paid under the Director Compensation Plan is summarized in the table below.

2023 Annual Equity Award

Economic value of \$385,000 (based on the closing price of the Company's stock on the date of grant)

Award vests 50% on the six-month anniversary of the grant date and 50% on the day prior to the

next Annual Meeting of Shareholders	\$385,000
2023 Annual Cash Retainer	
Cash Retainer	\$ 60,000
2023 Supplemental Annual Cash Retainers	
Independent Chair	\$125,000
Chair of Audit Committee	\$ 5,000
Chair of Compensation Committee	\$ 5,000
Chair of Nominating and Governance Committee	\$ 5,000

We also reimburse our directors for reasonable travel expenses incurred in connection with attendance at Board, Committee and shareholder meetings and other Company business. In addition, the cash retainer and the number of equity awards granted are prorated for any new director appointed during the year based on the number of full months such director serves as a non-employee director during the year.



DIRECTOR COMPENSATION (CONTINUED)

Mr. Hunn is an employee of our Company and did not receive any compensation for his service as a director. His compensation is set forth in the "Executive Compensation" section below.

2023 Director Compensation

Name	Fees Earned or Paid in Cash (\$)	Stock Awards (\$) ⁽¹⁾	Total (\$)
Shellye L. Archambeau	65,000	385,000	450,000
Amy Woods Brinkley	185,000	385,000	570,000
Irene M. Esteves	60,000	385,000	445,000
Robert D. Johnson	60,000	385,000	445,000
Thomas P. Joyce, Jr.	60,000	385,000	445,000
Laura G. Thatcher	65,000	385,000	450,000
Richard F. Wallman	65,000	385,000	450,000
Christopher Wright	60,000	385,000	445,000

(1) The dollar values shown represent the grant date fair values for restricted stock or RSUs, as the case may be, granted to these directors during 2023, calculated in accordance with Financial Accounting Standards Board Accounting Standards Codification Topic 718 ("ASC Topic 718"). The restricted stock and RSUs generally vest in equal increments 50% six months from the date of grant and 50% on the day prior to the 2024 Annual Meeting.

Our share ownership and retention guidelines for non-employee directors require each director to own shares of our common stock with a value of at least 10 times the annual cash base retainer, or \$600,000 in value, within five years of becoming a director. Until the ownership requirements are met, non-employee directors are required to retain 60% of any shares they receive (on a net after-tax basis) under our Director Compensation Plan. Each of our directors is in compliance with these guidelines.

BENEFICIAL OWNERSHIP

Beneficial ownership is determined in accordance with SEC rules. Under the rules, the number of shares beneficially owned by a person and the percentage of ownership held by that person includes shares of common stock that could be acquired upon exercise of an option within sixty days, although such shares are not deemed exercised and outstanding for computing the percentage of ownership held by any other person. Unless otherwise indicated in the footnotes below, the persons and entities named in the table have sole voting and investment power with respect to all shares beneficially owned, subject to community property laws where applicable.

The following table shows the beneficial ownership of Roper common stock as of March 31, 2024 by (i) each of our director nominees, (ii) each named executive officer in the "2023 Summary Compensation Table," (iii) all of our current directors and executive officers as a group, and (iv) all persons who we know are the beneficial owners of five percent or more of Roper common stock. Except as noted below, the address of each person in the table is c/o Roper Technologies, Inc., 6496 University Parkway, Sarasota, Florida 34240.

Name of Beneficial Owner	Beneficial Ownership of Common Stock ⁽¹⁾⁽²⁾	Percent of Class
The Vanguard Group 100 Vanguard Blvd., Malvern, PA 19355	9,946,612 ⁽³⁾	9.3%
BlackRock, Inc. 50 Hudson Yards, New York, NY, 10001	9,638,792(4)	9.0%
T. Rowe Price Associates, Inc. 100 E. Pratt Street, Baltimore, MD 21202	6,555,588 ⁽⁵⁾	6.1%
Shellye L. Archambeau	7,377	**
Amy Woods Brinkley	15,606	**
Jason P. Conley	105,844	**
Robert C. Crisci	59,958	**
Irene M. Esteves	1,916	**
L. Neil Hunn	516,190 ⁽⁶⁾	**
Robert D. Johnson	4,924	**
Thomas P. Joyce, Jr.	1,916	**
John F. Murphy	0	**
Laura G. Thatcher	19,546	**
Richard F. Wallman	48,252(7)	**
Christopher Wright	49,625(8)	**
John K. Stipancich	96,800	**
All current directors and named executive officers as a group (13 individuals)	927,954	**%

** Less than 1%.

⁽¹⁾ Includes the following shares that could be acquired on or before May 30, 2024 upon exercise of stock options issued under Company plans as follows: Mr. Conley (68,489), Mr. Hunn (324,500), Mr. Crisci (39,342), Mr. Stipancich (55,561), and all current directors and executive officers as a group (487,892). Holders do not have voting or investment power over unexercised option shares.

- (2) Includes the following shares of unvested restricted stock held by directors and named executives officers over which they have sole voting power but no investment power: Ms. Archambeau (422), Ms. Brinkley (422), Mr. Conley (14,422), Mr. Hunn (62,068), Mr. Crisci (9,310), Mr. Stipancich (13,717), Ms. Thatcher (422), and Mr. Wallman (422). The total for all current directors and executive officers as a group is (101,205).
- (3) Based on information reported on Schedule 13G/A filed with the SEC on February 13, 2024, as of December 29, 2023, The Vanguard Group ("Vanguard") beneficially owned 9,946,612 shares of Roper common stock with shared voting power over 131,576 shares, sole dispositive power over 9,511,976 shares, and shared dispositive power over 434,636 shares.
- (4) Based on information reported on Schedule 13G/A filed with the SEC on January 25, 2024, as of December 31, 2023, BlackRock, Inc. (and certain of its subsidiaries) beneficially owned 9,638,792 shares of Roper common stock with sole voting power over 8,851,717 shares and sole dispositive power over 9,638,792 shares.
- (4) Based on information reported on Schedule 13G/A filed with the SEC on February 14, 2024, as of December 31, 2023, T. Rowe Price Associates, Inc. beneficially owned 6,555,588 shares of Roper common stock with sole voting power over 2,350,870 shares and sole dispositive power over 6,529,017 shares.

BENEFICIAL OWNERSHIP (CONTINUED)

- (6) Includes 92,808 shares held by a limited partnership which is owned 49.5% by a trust created by Mr. Hunn, 49.5% by a trust created by Mr. Hunn's spouse, and 1% by an LLC which serves as the general partner of the limited partnership. The LLC is owned 50% by Mr. Hunn's trust and 50% by Mr. Hunn's spouse's trust. Mr. Hunn serves as the sole manager of the LLC.
- ⁽⁷⁾ Includes 1,000 shares held by Mr. Wallman's spouse.
- (8) Includes 14,500 shares held by an LLC of which Mr. Wright is a managing member, and in which he retains a continuing beneficial ownership of 1%. The shares held by the LLC are held in a margin account. In addition, 33,688 shares directly held by Mr. Wright are held in a margin account.

DELINQUENT SECTION 16(a) REPORTS

Section 16(a) of the Securities Exchange Act of 1934, as amended (the "Exchange Act") requires the Company's directors, executive officers, and greater than 10% shareholders to file with the SEC initial reports of ownership and reports of changes in ownership of common stock and other equity securities of the Company. Officers, directors, and greater than 10% shareholders are required by SEC regulation to furnish the Company with copies of all Section 16(a) forms they file.

To the Company's knowledge, based solely on a review of the copies of such reports furnished to the Company and written representations that no other reports were required, all Section 16(a) filing requirements applicable to its officers, directors, and greater than 10% shareholders were complied with in fiscal year 2023, except for the inadvertent late Form 5 report relating to a gift of 85 shares by director Christopher Wright.

COMPENSATION DISCUSSION AND ANALYSIS

This Compensation Discussion and Analysis ("CD&A") provides information about our compensation objectives and policies for our CEO and other executive officers included in the Summary Compensation Table and referred to in this CD&A as "named executive officers." Our named executive officers for 2023 are:

- · L. Neil Hunn, President and Chief Executive Officer;
- · Jason P. Conley, Executive Vice President and Chief Financial Officer;
- · John K. Stipancich, Executive Vice President, General Counsel and Corporate Secretary; and
- Robert C. Crisci, Former Executive Vice President and Chief Financial Officer.

On February 1, 2023, Roper transitioned the role of Chief Financial Officer from Mr. Crisci to Mr. Conley. Mr. Crisci has continued in a non-employee strategic advisor role since this date, and his availability to Roper as a consultant is expected to end on January 31, 2025.

OVERVIEW

With the goal of generating long-term value for our shareholders, we maintain an executive compensation program designed to:

- attract and retain executives with the leadership skills, attributes, and experience necessary to succeed in an enterprise with Roper's unique strategic focus, capital deployment strategy, and broad portfolio diversity;
- motivate executives to demonstrate exceptional personal performance and perform consistently at or above the levels that we expect, over the long-term and through a range of economic cycles;
- link compensation to the achievement of goals and objectives that we believe best correlate with the creation of long-term shareholder value; and
- compensate executives in a manner consistent with private equity opportunities in light of their dual obligations for (i) supervising the operating performance of our diverse set of 28 businesses, and (ii) effectively deploying capital to acquire high-quality companies consistent with our strategic focus.

To achieve these objectives our compensation program combines annual and long-term components, cash and equity, and fixed and variable elements, with a bias toward long-term equity awards tied closely to driving growth and shareholder returns. Our executive compensation program rewards our executive officers when they help increase long-term shareholder value, achieve annual business goals, effectively deploy capital, and successfully execute other strategic objectives.

2023 Financial Performance

In 2023, following the completion of our portfolio transformation we continued to demonstrate the resilience of our operating model and produced another year of strong results.⁽¹⁾

- Annual shareholder return of 26.9%, compared to 26.3% for the S&P 500;
- GAAP revenue increased 15% to \$6.18 billion and organic revenue increased 8%;
- Adjusted EBITDA increased by 16% to \$2.51 billion and adjusted EBITDA margin improved 20 basis points to 40.6%;
- Adjusted operating cash flow increased 33% to \$2.07 billion and adjusted free cash flow increased 32% to \$1.96 billion;
- We deployed \$2.1 billion of capital toward vertical software acquisitions, highlighted by Syntellis Performance Solutions, which was successfully combined with our Strata Decision Technology business; and
- Our annual dividend increased by 10%, increasing for the 31st consecutive year.
- ⁽¹⁾ This financial information is presented on a continuing operations basis and an adjusted (non-GAAP) basis. A reconciliation from non-GAAP financial measures to the most comparable GAAP measure and other related information is available in "Appendix A— Reconciliations".

CREATING SHAREHOLDER VALUE

The creation of shareholder value is the foundation and driver of our executive compensation program and corporate strategy. The compensation of our named executive officers is closely aligned with the long-term interests of our shareholders.

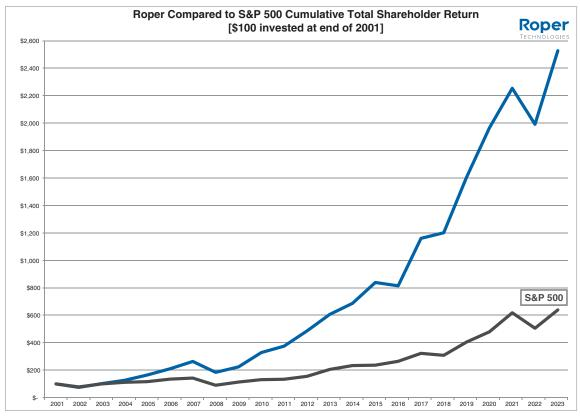
Superior Long-Term Returns for Roper Shareholders¹

Roper is proud of its long track record of superior returns for its shareholders. Roper has outperformed the S&P 500 over the past 5, 10, and 15 years.

		Compound Annual Shareholder Return		older Return R)
Period	Roper	S&P 500	Roper	S&P 500
1-Year	26.9%	26.3%	26.9%	26.3%
3-Years	8.7%	10.0%	28.6%	33.1%
5-Years	16.0%	15.7%	110.4%	107.2%
10-Years	15.3%	12.0%	317.0%	211.5%
15-Years	19.1%	14.0%	1273.7%	610.8%

COMPENSATION DISCUSSION AND ANALYSIS (CONTINUED)

As outlined in the graph below, \$100 invested in Roper at the end of 2001 would have yielded an investor \$2,523 as of December 31, 2023, compared to only \$638 for the same investment in the S&P 500.



All periods ending December 31 of the referenced year.

Focus on Cash Generation

We believe that cash generation is the best overall measure of our performance and far superior to other traditional financial metrics. Through a combination of strategic and operational excellence and disciplined capital deployment, Roper has historically delivered meaningful year-over-year increases in free cash flow. After servicing debt obligations and returning capital to our shareholders through dividends, excess cash flow is deployed to acquire high-quality companies with significant cash generation potential. We then provide these companies with oversight, guidance, and incentive systems to help drive profitable growth in our unique operating structure. This strategy has proven to be successful over the long-term, generating a compound annual shareholder return of 19.1% over the past 15 years.



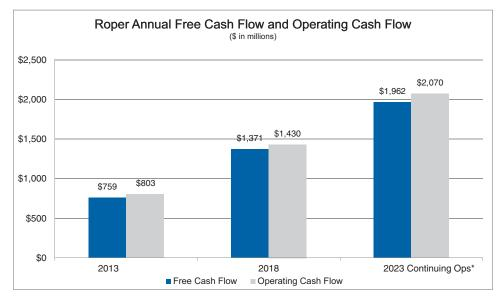
Strong 2023 Performance for Roper

Roper experienced another excellent year highlighted by strong operational and strategic execution. Our strategic focus on asset-light, diversified technology businesses and our ability to generate and compound cash flow delivered another strong year of performance.⁽¹⁾

- Annual shareholder return of 26.9% compared to 26.3% for the S&P 500
- GAAP revenue increased 15% to \$6.18 billion with organic revenue up 8%
- Adjusted EBITDA increased 16% to \$2.51 billion while adjusted EBITDA margin improved 20 basis points to 40.6%
- Adjusted operating cash flow increased 33% to \$2.07 billion and adjusted free cash flow increased 32% to \$1.96 billion
- Deployed \$2.1 billion of capital toward vertical software acquisitions, highlighted by Syntellis Performance Solutions, which was successfully combined with our Strata Decision Technology business
- Annual dividend increased by 10%, increasing for the 31st consecutive year
- ⁽¹⁾ This financial information is presented on a continuing operations basis and an adjusted (non-GAAP) basis. A reconciliation from non-GAAP financial measures to the most comparable GAAP measure and other related information is available in "Appendix A— Reconciliations".

Simple Strategy Rigorously Applied Drives Powerful Value Creation

Roper has a simple and successful business model that is unique among vertical software and technologyenabled products companies. We operate high-margin, high cash-generating, asset-light businesses across a wide range of diverse end-markets. Our high-performing businesses generate excess free cash flow that our executive team deploys to acquire additional high-performing businesses. This creates a "compounding effect" for cash flow that drives long-term value creation. Despite recently completing the divestiture of businesses that represented over 30% of our 2019 revenue, our adjusted free cash flow increased from \$759 million in 2013 to \$1.962 billion in 2023 (on a continuing operations basis), a compound annual growth rate of 10% driven by our combination of outstanding business performance and value-creating capital deployment.⁽²⁾



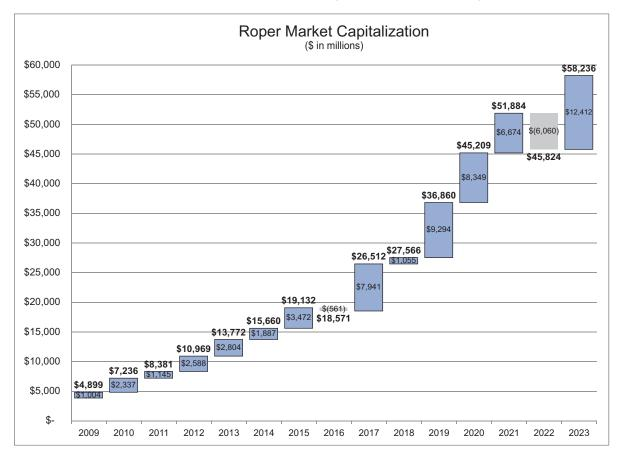
Note: Free Cash Flow = Cash from Operations less Capital Expenditures less Capitalized Software Expenditures.

*Amounts provided for fiscal year 2023 exclude cash taxes paid on sale of discontinued operations.

⁽²⁾ This financial information is presented on an adjusted (non-GAAP) and consolidated basis. A reconciliation from non-GAAP financial measures to the most comparable GAAP measure and other related information is available in "Appendix A—Reconciliations".

Market Capitalization Growth

Roper's market capitalization has increased approximately \$53 billion since January 2010.*



* Chart reflects ending period as December 31, 2023.

Key Metric: Cash Return on Investment

In addition to cash flow, Cash Return on Investment ("CRI") is one of the key metrics we use to measure the performance and value of our operating businesses and potential acquisitions. CRI measures the quality of a business's cash flow. Our business leaders, executive leaders, and Board of Directors focus on cash flow growth and disciplined investments targeted to enhance value.

- CRI is highly correlated to shareholder value creation and we believe our strategy of improving CRI has been a key driver of our long-term performance.
- Our CRI discipline, as applied throughout the organization, allows Roper to focus our investment on areas that will increase shareholder value, drive cash flow growth, create intellectual property and extend networks, expand competitive advantages, and minimize physical and working capital assets.
- Through a combination of internal improvements and disciplined capital deployment, Roper has improved CRI dramatically over the past 20 years, a key driver of our strong shareholder returns over the same period.

Acquisition-Focused Capital Deployment

We deploy the majority of our free cash flow toward acquisitions to generate long-term growth and create long-term shareholder value. Unlike most other large corporations, we have a small and nimble corporate development and merger-and-acquisition team. Our CEO and other top executives are responsible for the disciplined deployment of capital through acquisitions. As such, our executives must be well versed at improving operations and optimizing capital deployment, as both are significant contributors to value creation for our shareholders.

Though some peers and other observers choose Economic Value Added ("EVA") as a measure of performance, we believe that such a metric inappropriately penalizes companies, such as Roper, that emphasize capital deployment as a significant driver of shareholder value. For example, because EVA assigns a weighted average cost of capital to an acquisition, each acquisition that Roper makes is likely to be detrimental to its EVA for several years. However, Roper's long-term success in driving superior returns for its shareholders while following its disciplined acquisition program demonstrates the challenges of EVA when applied to Roper's strategic capital deployment business model. We believe that if Roper had directed excess cash flow for EVA-accretive uses, such as share repurchases, rather than compounding cash flow through cash generating acquisitions, the Company's long-term shareholder returns would have been considerably lower. As such, the Company will continue to adhere to its proven strategy of combining operational excellence with prudent capital deployment in order to deliver superior returns to its shareholders.

OVERVIEW OF OUR EXECUTIVE COMPENSATION PROGRAM

Consideration of Say-on-Pay Vote

At the 2023 Annual Meeting of Shareholders, over 93% of the votes cast were in favor of the advisory vote to approve our named executive officer compensation, compared to over 90% in 2022, and over 84% in 2021. The Compensation Committee believes the Say-on-Pay vote continues to reflect the solid support of our shareholders for our long-standing pay-for-performance philosophy and approach of integrating executive compensation with our value creation model, as well as for recent changes to our executive compensation program. As we did in 2022, we reached out to several of our largest shareholders who we believed voted against the compensation program to better understand and address their concerns.

Roper has implemented numerous changes over the past several years to our executive compensation program to help ensure it remains closely aligned with the long-term interests of our shareholders:

- 100% of restricted shares are performance-based, with all vesting contingent upon meeting multi-year EBITDA and relative operating cash flow margin performance requirements.
- In 2022, we increased the rigor of the performance criteria applicable to both the annual cash incentive and the long-term performance based restricted stock awards.
- Only stock options, which are inherently performance-based, vest by continued time-based service alone.
- Beginning in 2022, equity awards made to all named executive officers may vest only at the end of a threeyear period. Previously only awards made to the CEO were subject to vesting at the end of a three-year period.
- Dividends on restricted shares are not paid until the shares are earned and are forfeited if shares are not earned.
- Starting in 2017, the operating cash flow less capital expenditures and capitalized software (measured as a
 percentage of revenue) was changed from an internal goal to relative performance against an external
 benchmark with 50th percentile performance required for any portion of the restricted shares to vest and 75th
 percentile performance required for full vesting.
- 95% of our CEO's compensation is subject to performance risk and tied to financial results and stock price.

Checklist of Compensation Practices

Consistent with shareholder interests and market best practices, positive features of our executive compensation program are identified below, as well as problematic pay practices we do not undertake:



Objectives of our Executive Compensation Program

Our compensation program for our named executive officers reflects our business needs, market requirements, and challenges in creating long-term shareholder value, and is designed to:

- · Drive long-term performance for the benefit of shareholders.
- · Emphasize equity compensation to align named executive officers' interests with those of shareholders.
- · Provide compensation levels competitive with publicly traded companies and private equity firms. This enables us to recruit and retain seasoned leadership capable of effectively deploying capital, while driving and managing a diversified technology company that competes in a wide variety of end markets.
- · Maintain flexibility to adjust to changing business needs in a fast-paced business environment.
- Simplify compensation design to promote transparency and facilitate ease of administration and communication.
- Solicit and consider the views of our shareholders.
- · Adhere to the highest legal, governance, and ethical standards.



ELEMENTS OF COMPENSATION

Our executive compensation program consists of several elements, each with an objective that fits into our overall program to provide an integrated and competitive total pay package.

Long-Term Stock Incentives

Equity compensation is the largest and most important form of pay for our named executive officers as it achieves many of our key compensation objectives:

- Tie pay to performance by linking compensation to shareholder value creation and achievement of pre-established and objective performance criteria.
- Align named executive officers' interests with those of shareholders while reinforcing a long-term planning horizon.
- Attract named executive officers, particularly those interested in building long-term value for shareholders.
- Retain named executive officers and reward continued service by ensuring the forfeiture of awards prior to satisfaction of three-year service requirements.

To determine the appropriate value of an equity award, the Compensation Committee considers the compensation practices of its peers as well as an executive's individual performance and relative responsibilities.

We use two types of equity awards:

Stock Options

The exercise price of stock options is set at the market closing price of our common stock on the date of grant, which provides an incentive to grow shareholder value and requires continued service over multiple years to realize any gains. Stock options generally vest on the third anniversary of the grant date.

Performance-Based Restricted Stock

In addition to continued service, the vesting of restricted stock is 100% contingent on the Company attaining specific, pre-established and objective performance goals, as specified by the Compensation Committee. Dividends are withheld and paid only to the extent the shares are actually earned by performance. Performance-based restricted stock is

intended to encourage the retention of named executive officers, provide a continuing incentive to increase shareholder value, and further align our named executive officers' interests with shareholder interests.

Equity Grant Timing

Beginning with 2023, annual equity grants of performance-based restricted stock and stock options are awarded to our named executive officers at the second regularly scheduled committee meeting each year, typically in March, to coincide with the timing of annual equity awards made to other equity recipients. The exercise price for stock options is set at the market closing price of Roper common stock on the date of grant. From time to time the Compensation Committee may grant additional awards in connection with promotions or increased responsibilities as well as to newly hired employees.

We use two types of cash payments:

Cash Incentives

Cash incentives support the achievement of our business strategies by tying a portion of compensation to the achievement of established financial objectives and assist in attracting named executive officers due to their market prevalence. Cash incentives are capped to avoid an excessive short-term focus and potentially excessive risk-taking. Annual cash incentives for named executive officers, including our CEO, are tied to annual performance. Our CEO's special long-term cash incentive award is tied to cumulative financial performance over a five-year period, which concluded on December 31, 2023.

Base Salary

Base salary is fixed cash compensation that reflects level and scope of responsibility, experience, and skills as well as market practices. The Compensation Committee reviews each named executive officer's base salary annually as well as in connection with a promotion or other change in responsibilities. Salary adjustments are usually effective as of January 1.

Other Pay Elements

Roper does not provide supplemental pensions and other compensation not tied to performance. The additional items summarized below represent only a small portion of our named executive officers' total compensation.

Retirement Benefits

- Named executive officers may participate under the same terms as other eligible employees in a 401(k) plan that provides matching contributions capped at 7.5% of cash compensation, subject to limitations imposed by the Internal Revenue Code of 1986, as amended (the "Code").
- To provide financial planning flexibility, we maintain a Non-Qualified Retirement Plan, under which named executive officers may elect to defer cash compensation. This plan is intended to provide deferred compensation benefits that would have been earned under the tax-qualified 401(k) plan but for certain limitations imposed by the Code. For more information on this plan, see the "Executive Compensation—2023 Non-Qualified Deferred Compensation" section below.

Perquisites and Other Benefits

Perquisites and other non-cash benefits offered to named executive officers include limited personal use of company aircraft (for Mr. Hunn), an automobile allowance, financial planning assistance (for Mr. Hunn), and periodic medical physicals. Club memberships are permitted when they have a business purpose.

Severance and Change in Control Provisions

We have letter agreements only with Messrs. Hunn and Stipancich. These arrangements provide

severance benefits in the event of termination of employment under certain circumstances, including in connection with a change in control. For a description of these agreements and payments under various termination scenarios, see the "Executive Compensation—Potential Payments upon Termination or Change in Control" section below.

Double Trigger Equity Vesting

In regard to equity awards, we use a "double trigger" approach to vesting upon a change in control, rather than providing for vesting solely upon a change in control ("single trigger"), because we believe it provides adequate protection and reduces potential costs for a possible acquirer of the Company. See the "Executive Compensation—Potential Payments upon Termination or Change in Control" section below for additional detail.

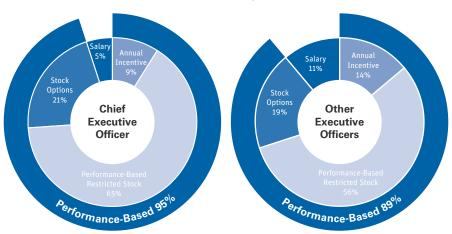
No Excise Tax Gross-Ups

A named executive officer may be subject to excise taxes on benefits received in relation to a change in control of the Company. We do not provide excise-tax gross-ups to named executive officers (which would place the named executive officer in the same tax position as if the excise tax did not apply).



Mix of Total Compensation

Compensation for our named executive officers encourages a long-term focus and closely aligns with shareholder interests. For 2023, the total direct compensation at target that was at risk and tied to stock price and performance objectives was 95% for the CEO, and 89% on average for our other named executive officers.



2023 Total Direct Compensation Mix

COMPENSATION PROCESS

Compensation Committee Oversight

The Compensation Committee oversees our executive compensation program to appropriately compensate our named executive officers, motivate our named executive officers to achieve our business objectives, and align our named executive officers' interests with those of our shareholders. The Compensation Committee reviews each element of compensation for each named executive officer and determines any adjustments to compensation structure and levels in light of various considerations, including:

- The scope of the named executive officer's responsibilities, performance, and experience as well as competitive compensation levels.
- Our financial results against prior periods.
- The structure of our compensation program relative to sound risk management, as discussed with management.
- The results of the advisory shareholder vote on the compensation of our named executive officers and input from shareholders.
- Competitive pressures from private equity and capital deployment companies, as well as market practices and external developments generally.
- The utilization of a compensation consultant who provides extensive external analysis of named executive
 officer compensation of industry peer group companies for comparison purposes.

The Compensation Committee has maintained a simple program that drives long-term performance and superior value creation for shareholders enabling Roper to attract, retain, and motivate an outstanding leadership team.

Compensation Consultant

The Compensation Committee has retained the services of Compensia, a national compensation consulting firm, (the "Consultant"), to closely monitor developments and trends in executive compensation and to provide recommendations for appropriate adjustments to the Company's compensation program, policies and practices in line with the Company's business and talent strategies and investor expectations.

- · The Consultant is independent, reports directly to the Chair of the Compensation Committee and has never performed other work for the Company. Each year the Compensation Committee confirms that its engagement of the Consultant does not raise any conflicts of interest, and consistent with prior years, for 2023 there were no conflicts of interest.
- The Consultant attends all meetings of the Compensation Committee where evaluations of the effectiveness of our overall executive compensation program are conducted or where compensation for named executive officers is analyzed or approved.
- The Chair of the Compensation Committee meets with the Consultant in advance of committee meetings and confers with the Consultant between meetings.
- The Consultant assists in gathering and analyzing market data on compensation levels and provides expert knowledge of marketplace trends and best practices relating to competitive pay levels as well as developments in regulatory and technical matters.

Roles of Our Named Executive Officers

While the Compensation Committee is ultimately responsible for making all compensation decisions affecting our named executive officers, our CEO participates in the process because of his close day-to-day association with the other named executive officers and his knowledge of the Company's diverse business operations.

- · Our CEO discusses with the Compensation Committee the performance of the Company and of each named executive officer, including himself. The CEO also discusses with the Compensation Committee the performance of other key executives.
- · The CEO makes recommendations on the components of compensation for the named executive officers, other than himself, but does not participate in the portion of the Compensation Committee meeting regarding the review of his own performance or the determination of the actual amounts of his compensation.

Our Chief Financial Officer and our Controller also assist the Compensation Committee as an information resource in regard to metrics related to incentive compensation. Our General Counsel also provides support to the Committee, as needed, with respect to his areas of expertise.

Comparative Compensation Information

Market pay levels and practices, including those of a self-selected peer group, are among many factors the Compensation Committee considers in making compensation decisions.



Purpose

 We review market-based comparative compensation information to provide an external frame of reference on range and reasonableness of compensation levels and practices. Market information is used as a data point in decisionmaking, and not as a primary factor.

Challenges

 Our high-margin, high-cash generating, asset-light business model and diversified end-markets make it challenging to select peers using traditional criteria, such as revenue, industry codes or competitors. Roper's 28 operating businesses have peers that can be assigned by industry, but at the enterprise level Roper has no peers that match our diverse set of businesses and unique operating model. Given our valuation relative to revenue, using only revenue in measuring Roper's size understates the relative market value of Roper and is therefore a poor indicator. Likewise, comparing Roper against a peer group selected primarily on the basis of GICS code classification can lead to inappropriate comparisons, particularly in light of Roper's diverse business mix and private equity-like business model.

Private Equity

 Given the capital deployment responsibilities of our named executive officers and the private equity-like nature of our business, we consider the compensation levels and practices used by private equity firms that offer comprehensive programs, which often include co-investment and leveraged carried-interest opportunities. While Roper's operating model is closely akin to that of private equity firms, we do not allow our named executive officers to co-invest in Company investments, nor do they benefit from carried-interest tax treatment. Our compensation practices often compete with private equity opportunities when recruiting and retaining talented professionals who possess deep expertise in both operations and capital deployment.

2023 Peer Group

Our self-selected peer group reflects our continued strong growth, sustained value creation, continuing expansion into software and technology-driven businesses, market valuation relative to revenues and gross investment, and intense competition with private equity for talent and investment opportunities. Roper's decision and subsequent transformation to focus on software and technology-enabled products has changed the performance of the Company significantly. Today, approximately 75% of Roper's revenue is derived from our software businesses. In addition, Roper's historical growth and exceptional shareholder returns are in part the result of Roper's capital deployment strategy. All of these facts make it continually difficult to select appropriate peers. For 2023, the Committee added seven companies to the self-selected peer group to more closely align the peer group with the Company's portfolio of businesses following the completion of its divestiture strategy to reduce the cyclicality and asset intensity of the enterprise. The companies added are: Ansys, Inc., Ares Management Corporation, Boston Scientific Corporation, The Carlyle Group, Palo Alto Networks, Inc., Stryker Corporation, and Veeva Systems, Inc. At the time of peer company selection, the Committee determined that the self-selected peer group was appropriate based on its review of both financial and non-financial characteristics. The 2023 peer

companies are listed below along with various size indicators. VMware, Inc. remained in the self-selected peer group for 2023, however it is excluded from the table below due to its acquisition in 2023.

		Market Capitalization ⁽¹⁾ (\$ millions)	Enterprise Value ⁽¹⁾ (\$ millions)	Revenue ⁽²⁾ (\$ millions)	Net Income ⁽²⁾ (\$ millions)	Global Industry Classification Standard (GICS) Sub-Industry
Adobe Inc.	ADBE	\$271,632	\$268,884	\$19,376	\$5,428	Application Software
Salesforce, Inc.	CRM	\$254,720	\$256,616	\$33,954	\$2,592	Application Software
Intuit Inc.	INTU	\$174,968	\$179,134	\$14,749	\$2,585	Application Software
Autodesk, Inc.	ADSK	\$ 52,084	\$ 52,778	\$ 5,271	\$ 917	Application Software
Ansys, Inc.	ANSS	\$ 31,524	\$ 31,761	\$ 2,159	\$ 484	Application Software
Stryker Corporation	SYK	\$113,776	\$125,029	\$19,885	\$2,585	Health Care Equipment
Boston Scientific Corporation	BSX	\$ 84,691	\$ 93,157	\$13,757	\$1,228	Health Care Equipment
ServiceNow, Inc.	NOW	\$144,830	\$143,016	\$ 8,474	\$1,586	Systems Software
Palo Alto Networks, Inc.	PANW	\$ 92,976	\$ 91,298	\$ 7,207	\$ 614	Systems Software
Blackstone Inc.	BX	\$ 93,025	\$180,013	\$ 9,953	\$1,797	Asset Management & Custody Banks
KKR & Co. Inc.	KKR	\$ 73,323	\$151,602	\$22,543	\$2,792	Asset Management & Custody Banks
Ares Management Corporation	ARES	\$ 22,070	\$ 38,808	\$ 3,769	\$ 404	Asset Management & Custody Banks
The Carlyle Group Inc.	CG	\$ 14,681	\$ 22,832	\$ 3,130	\$ 211	Asset Management & Custody Banks
Motorola Solutions, Inc.	MSI	\$ 51,963	\$ 57,570	\$ 9,836	\$1,702	Communications Equipment
Veeva Systems Inc.	VEEV	\$ 30,999	\$ 27,114	\$ 2,296	\$ 567	Health Care Technology
Median		\$ 84,691	\$ 93,157	\$ 9,836	\$1,586	
Roper	ROP	\$ 58,236	\$ 64,815	\$ 5,995	\$1,238	Application Software

Source: FactSet

(1) As of 12/31/23

(2) Last four quarters available as of 12/31/23

Long-Term Measurement Period

A long-term performance period most accurately portrays Roper's relative performance. Over shorter periods, performance comparisons can be skewed by temporary or volatile market dynamics and relative over- or underperformance by Roper's peers in any particular period. In contrast, Roper has historically delivered consistently strong performance with less volatility than many of its peers, thus comparing other companies' short-term performance to that of Roper can generate misleading or distorted results.

CEO Compensation

The Compensation Committee considers many factors in determining the compensation of Roper's CEO, and believes the compensation for the position is reasonable, appropriate, and aligned with shareholders' best interests.

Broad Responsibilities and Effective Leadership

Mr. Hunn joined Roper in 2011, and worked closely with our prior CEO and President, Brian D. Jellison, to develop and implement the capital deployment process under which Roper has invested tens of billions of dollars in acquisitions that have generated sustained superior returns for shareholders. Following his appointment as CEO and President in September 2018, Mr. Hunn has led the Company's capital deployment efforts and has continued to build and champion Roper's sustainable high-performance and entrepreneurial culture as well as led Roper's recent portfolio transformation. Prior to his appointment as CEO, Mr. Hunn served as the Company's first Chief Operating Officer.

Outstanding Performance and Value Creation

Beginning in 2003, Roper has undergone a business transformation with increasing cash return on investment and increasing margins, providing a platform for continuing growth and future value creation for shareholders. Mr. Hunn made significant contributions to this effort since joining the Company and led the Company's recent portfolio transformation strategy to reduce the cyclicality and asset intensity of the enterprise. During the six years Mr. Hunn has served as the Chief Executive Officer, Roper's shareholders have earned a 10.5% compound annual return and a total shareholder return of 88.2%, compared to the S&P 500's total shareholder return of 80.2% over the same period.

Alignment with Shareholder Value Creation

Mr. Hunn's compensation is closely tied to the performance of the Company. In 2023, approximately 86% of his total direct compensation was tied to equity awards. This tight alignment between compensation and share price creates a strong incentive to profitably grow the enterprise. In recognition of Mr. Hunn's heightened responsibilities upon his succession as CEO following Mr. Jellison's untimely death, as disclosed in the Company's prior proxy statements commencing in 2020, in 2019 the Committee also determined to provide Mr. Hunn with a long-term cash incentive to emphasize the importance of attaining continuing and sustainable growth over a five-year

term and to protect the continuity of leadership during the period of transition. For additional information on the long-term cash incentive see "CEO Special Long-Term Cash Incentive" below.

External Comparisons

Compensation for Roper's CEO is within the range for Roper's self-selected peers and high-performing chief executive officers of publicly traded companies. Among private equity firms, compensation for Roper's CEO is below levels that would be expected for commensurate levels of performance. Further, we believe that compensation for our CEO has been reasonable and reflects the value created for shareholders over both the short- and long-term.

In early 2023, the Compensation Committee reviewed Mr. Hunn's compensation compared to similarly situated CEOs and decided to maintain his salary and his annual bonus opportunity at \$1,000,000, and 200% of his base salary, respectively. The Committee maintained Mr. Hunn's total target direct compensation at the same level as 2022.

Internal Pay Equity

The Compensation Committee considers the scope of responsibilities, experience, and performance of our executive officers and believes all named executive officers are appropriately compensated from an internal pay equity perspective. Specific considerations in regard to the CEO's compensation include the breadth of his responsibilities and his leadership role in developing and executing Roper's business strategy. Consistent with Roper's lean organization, we made a conscious decision to not have many traditional corporate staff positions and levels. While contributing to low corporate overhead, Roper's decentralized model results in operating business leaders who are highly compensated but are not currently named executive officers. In addition to rigorous executive development programs for key employees who may become executive officers, the Compensation Committee monitors compensation of other key Company leaders against external and internal standards. This supports our succession planning process and ensures its continuing effectiveness, as evidenced by the Company's performance since Mr. Hunn's succession of Mr. Jellison as President and CEO in September 2018.

ANALYSIS OF 2023 COMPENSATION

This section discusses compensation actions taken in 2023 for our named executive officers, as reported in the "Executive Compensation" section below.

Base Salary

In early 2023, the Compensation Committee increased the salaries of two of our named executive officers to reflect market practice and continued superior performance: Mr. Conley from \$605,000 to \$675,000, which also reflects his promotion to Chief Financial Officer on February 1, 2023, and Mr. Stipancich from \$770,000 to \$800,000. Mr. Hunn's salary remained unchanged at \$1,000,000. Mr. Crisci's salary rate was not changed for 2023.

Annual Cash Incentive

Incentive Opportunities

Annual cash incentive opportunities for 2023 for our named executive officers, expressed as a percentage of base salary (as established in early 2023) were set as follows: Mr. Hunn (200%), Mr. Conley (125%) and Mr. Stipancich (125%). Opportunities are reflective of market practice and were maintained at the same percentages as 2022. Mr. Crisci did not participate in this program for 2023.

Funding Schedule

Similar to prior years, the annual cash incentive was determined based on the growth in adjusted net earnings (on a continuing operations basis).

Consistent with 2022, and as a result of the successful implementation of the Company's divestiture strategy, the Committee determined to use adjusted net earnings (on a continuing operations basis) as the relevant performance metric for the 2023 annual cash incentive. The 2023 adjusted net earnings were required to reach at least \$1.563 billion (representing a 2.5% increase over 2022 adjusted net earnings, continuing operations) for any bonus to be earned. At \$1.563 billion of adjusted net earnings, 25% of the full bonus opportunity would be earned. If adjusted net earnings increased 10% to \$1.677 billion, then 100% of the full bonus amount would be earned. If between \$1.563 billion and \$1.677 billion, the percentage of the bonus opportunity earned would be determined through straight-line interpolation, as shown in the chart below.

For 2023, the Company's adjusted net earnings, continuing operations, were \$1.795 billion (representing a 17.7% increase over the prior year); accordingly, the Compensation Committee approved payment of 100% of the bonus opportunity. The performance bonuses to our named executive officers for 2023 are shown in the 2023 Summary Compensation Table below under the "Non-Equity Incentive Plan Compensation" column. A reconciliation of 2023 Adjusted Net Earnings is available in "Appendix A – Reconciliations."





2023 Annual Cash Incentive Schedule

Adjusted net earnings is net earnings from continuing operations increased or reduced to eliminate the effects of extraordinary items, accounting changes, financial impacts associated with minority investments, gains or losses from dispositions and associated income taxes, restructuring of debt obligations, asset dispositions, asset write-downs or impairment charges, acquisition-related expenses on completed acquisitions, acquisition-related intangible amortization, litigation settlements and judgments, reorganization and restructuring programs, and non-recurring or special items (as discussed in the Company's quarterly earnings releases).

For 2024 and the foreseeable future, the Committee revised the annual cash incentive opportunity to align the program with the Company's revised strategy for enhanced growth and more closely reflect peer compensation practices. The Company will use growth in adjusted EBITDA (as opposed to adjusted net earnings) as the applicable performance metric. The program has been further revised to incentivize and reward exceptional growth. As in prior years, target-level performance remains at 10% growth (though in adjusted EBITDA versus adjusted net earnings), and the Company must achieve a threshold of at least 3% growth in adjusted EBITDA for any bonus to be earned. However, there is additional opportunity if growth exceeds the 10% target as set forth below:

- a 14% increase in adjusted EBITDA will result in an incremental 20% of the target opportunity being earned; and
- an 18% increase in adjusted EBITDA will result in an incremental 30% of the target opportunity being earned, for a total maximum potential payout of 150% of the target annual cash incentive opportunity.

Straight-line interpolation will be used to determine the amount of bonus earned between all three ranges.

CEO Special Long-Term Cash Incentive

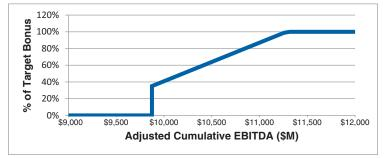
2019-23 Incentive Opportunity

As disclosed in the Company's prior proxy statements commencing with the 2020 Proxy Statement, in 2019, the Compensation Committee provided Mr. Hunn with a special long-term cash incentive award in recognition of his heightened responsibility in assuming the CEO role upon Mr. Jellison's untimely and unexpected death, to protect continuity of leadership during a period of transition, and to emphasize the importance of long-term sustained earnings and cash flow generation. The Compensation Committee established a five-year performance period commencing January 1, 2019 and concluding December 31, 2023. The maximum amount that could have been earned at the end of the five-year period was \$18.6 million. The Company's cumulative adjusted EBITDA over the five-year performance period was required to reach at least \$9,880 billion for any portion of the award to be earned. If cumulative adjusted EBITDA was \$9.880 billion, then the amount to be awarded would have been \$6.512 million¹. If the cumulative adjusted EBITDA reached \$11.290 billion, then the full award, \$18.6 million, would have been earned. If between \$9.880 billion and \$11.290 billion, the percentage of the long-term incentive opportunity earned would be determined through straight-line interpolation, as shown in the chart below.

For the five-year period ending December 31, 2023, the Company's cumulative adjusted EBITDA was \$11.201 billion; accordingly, the Compensation Committee approved payment of approximately 96% of the long-term cash incentive opportunity, or \$17.842 million. In addition, because Mr. Hunn elected to defer his receipt of a portion of the long-term incentive amount awarded he also received an approximate 7.5% match of \$1.327 million pursuant to the Company's Deferred Compensation Plan. The Compensation Committee selected adjusted EBITDA as the performance metric to emphasize the importance of both organic growth as well as growth through prudent capital deployment. In addition, growth in adjusted EBITDA historically tracked similar growth of free cash flow, and as such was sufficient to also emphasize the importance of long-term, sustainable free cash flow growth.

This special long-term cash incentive award was granted to Mr. Hunn for the reasons stated above and is not intended to be a recurring element of his compensation.

In 2020, the cumulative adjusted EBITDA target was revised to address the impact of the Company's divestitures of its Gatan and imaging businesses.



CEO 2019-23 Special Long-Term Cash Incentive Schedule

Adjusted EBITDA is earnings before interest, income-related taxes, depreciation and amortization, increased or reduced to eliminate the effects of extraordinary items, discontinued operations, restructuring of debt obligations, gains on asset dispositions, asset write-downs or impairment charges, acquisition-related expenses on completed acquisitions, litigation settlements and judgments, reorganization and restructuring programs, financial impacts associated with minority investments, and non-recurring or special items (as discussed in the Company's quarterly earnings releases).

CFO Transition

In connection with the appointment of Mr. Conley as Chief Financial Officer effective February 1, 2023, the Company and Mr. Crisci entered into a Service Provider Agreement (the "Service Provider Agreement") pursuant to which Mr. Crisci agreed to be available to provide services including but not limited to advising on strategic, financial and/or disclosure matters to the Company for not more than seven hours per week until January 31, 2025. Under the Service Provider Agreement, Mr. Crisci receives a bi-monthly salary of \$16,292 for 24 months commencing February 1, 2023 (representing aggregate salary payments of \$782,000). Mr. Crisci also retained any equity awards previously granted to him that are capable of vesting at any time prior to January 31, 2025, and such awards will continue to be governed by the respective award agreements.

Long-Term Stock Incentives

We award both stock options and performance-based restricted stock to our named executive officers. In combination, we believe these awards provide a balanced focus on sustainable long-term shareholder value creation and retention of key executives. The

value of the awards is reflective of market practice within our compensation peer group. We have historically used adjusted EBITDA and operating cash flow (less capital expenditures and capitalized software) as the metrics for determining the vesting of performance-based restricted stock awards as these two metrics have been strongly correlated with the value our shareholders received from Company performance. Starting in 2024, we will commence using adjusted net earnings and relative total shareholder return as the metrics as such aligns with our future growth ambitions and reflects the cost of capital utilized to support our strategy. The target value of the awards granted to our named executive officers in March 2023 is set forth below. The total target value of awards for 2023 remained at the same level as 2022 for Mr. Hunn, and increased 41.8% for Mr. Conley, reflecting his promotion to Chief Financial Officer in early 2023, and 28.9% for Mr. Stipancich, reflecting his significant contributions with respect to the continued development and implementation of Roper's strategic capital deployment process and aligning his compensation closer to that of the market for executives with similar responsibilities.

Fiscal 2023 Long-Term Equity Awards

	Value of Stock Options	Value of Performance- Based Restricted Stock*	Total Target Value of Awards
Mr. Hunn	\$4,632,000	\$13,896,000	\$18,528,000
Mr. Conley	\$1,250,000	\$ 3,750,000	\$ 5,000,000
Mr. Stipancich	\$1,150,000	\$ 3,450,000	\$ 4,600,000
Ma Outest			

Mr. Crisci

* The value of the award granted is based on the weighted average closing price for the Company's common stock over the 15 trading days ending on the date of grant, which is reflected in the minor discrepancies in the amounts reported under the "Stock Awards" column in the Summary Compensation Table.

These awards are shown in the 2023 Grants of Plan-Based Awards table.

The stock options vest on the third anniversary of the date of grant.

The 2023 restricted shares vest on the Compensation Committee's certification of performance against the following performance criteria (with one half of the award assessed against the first criterion and the second half assessed against the second criterion):

 Generation of at least \$6.517 billion of cumulative adjusted EBITDA (as defined above) for the 36-month period of January 2023 through December 2025. At \$6.517 billion, 17.5% of the award shall vest, and at \$6.917 billion, 50% of the award shall vest, with pro-rated vesting using straight-line interpolation between these two points. No portion of this half of the award will vest if the Company fails to achieve \$6.517 billion in adjusted EBITDA.

COMPENSATION DISCUSSION AND ANALYSIS (CONTINUED)

· For the 36-month period of January 2023 through December 2025, adjusted operating cash flow less capital expenditures and capitalized software (as a percentage of net revenue) must be at the 50th percentile of the S&P 500 (excluding finance, real estate, and utilities) (the "Modified S&P 500"). At the 50th percentile, 17.5% of the award shall vest, and at the 75th percentile, 50% of the award shall vest, with pro-rated vesting using straight-line interpolation between these two points. No portion of this half of the award will vest if the Company fails to reach at least the 50th percentile.

For 2024 and the foreseeable future, the Committee revised the performance-based restricted stock program to incentivize superior performance and align with peer compensation practices. Under the revised program the named executive officers will have the opportunity to vest in up to 200% of their target long-term restricted stock awards.

Revised Long-Term Metrics. For 2024 awards, the Committee has replaced cumulative adjusted EBITDA as a performance metric with a three-year adjusted net earnings compound growth rate ("CAGR"), and the Committee has eliminated the relative cash flow metric. The Committee has determined that an adjusted net earnings CAGR better aligns with Roper's strategy of delivering consistent organic growth and disciplined capital deployment while reflecting the cost of capital utilized to support the Company's strategy. Vesting of the 2024 target level performance-based restricted stock award will be contingent on the Company delivering a specified CAGR for adjusted net earnings for the 36-month performance period subject to a relative TSR performance modifier.

Overdrive Opportunity. As part of the performance-based restricted stock award for 2024, the named executive officers may vest in additional shares up to an incremental 100% of their target-level number of shares (the "Overdrive Shares") if the adjusted net earnings CAGR for the 36-month performance period exceeds 10% as set forth below:

- If the Company achieves a 14% CAGR of adjusted net earnings over the performance period, 40% of the Overdrive Shares shall vest; and
- If the Company achieves an 18% CAGR of adjusted net earnings, an additional 60% of the Overdrive Shares shall vest.

Straight-line interpolation will be used to determine the number of shares that vest between all target ranges (beginning at 10% CAGR with respect to Overdrive Shares).

TSR Modifier. The total number of performance-based shares (including Overdrive Shares) that vest, if any, will be subject to modification based on the Company's relative total shareholder return ("TSR") over the 36-month performance period as follows:

- If the Company's TSR is at or below the 30th percentile of the S&P 500, the number of shares vesting will be reduced by 25%;
- If the Company's TSR is at the 55th percentile of the S&P 500, no adjustment to the number of shares vesting shall be made; and
- If the Company's TSR is at or exceeds the 80th percentile of the S&P 500, an additional 25% of the shares shall vest, but not to exceed 200% of the target-level number of shares.

Pro-rated vesting using straight-line interpolation between 30th and 80th percentiles of relative TSR shall be used to determine the applicable vesting percentage. However, in no event will a named executive officer earn more than 200% of their target-level shares.



Prior Long-Term Stock Incentive Awards

January 2021 Awards

In January 2021, Mr. Hunn was awarded 31,336 performance-based restricted shares subject to the below performance criteria for the 36-month performance period of October 2020 through September 2023. Messrs. Crisci, Stipancich and Conley had 4,957, 2,951, and 2,980 performance-based restricted shares remaining from their January 2021 awards, respectively, subject to the same 36-month performance period. These performance-based restricted shares vested in November 2023 following the Compensation Committee's certification of the satisfaction of both of the performance criteria above the target payout threshold.

Performance Criteria	Weight	Minimum Threshold for Payout	Performance for Target Payout	Actual Performance
Adjusted EBITDA*	50%	\$5.049 billion	\$5.449 billion	\$7.189 billion
Adjusted Operating Cash Flow*	50%	50 th Percentile	75 th Percentile	92 nd Percentile

* As described above.

ADDITIONAL INFORMATION ABOUT OUR PROGRAM

Other arrangements and considerations important to a shareholder's understanding of our overall executive compensation program are described below.

Share Ownership and Retention Guidelines

We believe named executive officers should have a significant equity interest in the Company. To promote equity ownership and further align the interests of our named executive officers with those of our shareholders, we adopted share ownership and retention guidelines for our named executive officers. The guidelines are expected to be achieved within five years. Until the ownership requirements are met, a named executive officer must retain 60% of any applicable shares received (on a net after tax basis) under our equity compensation program. At the end of fiscal 2023, all named executive officers were in compliance with our share ownership guidelines.

Position	Share Ownership Multiple		
CEO Other Named Executive Officers	7 times base salary 3 times base salary	 Shares Included Shares in which the executive or his or her spouse or child has a direct or indirect interest; and Shares owned in 401(k), savings, and profit sharing plans. 	 Shares Not Included Vested or unvested stock options; and Unvested performance-based equity awards.



Anti-Hedging and Anti-Pledging Policy

We prohibit our named executive officers and directors from engaging in transactions involving derivative instruments with respect to Company securities, and immediately convertible other securities or exchangeable into Company securities, and from pledging shares of Company common stock. The numbers of shares pledged as of the date of the adoption of the policy in January 2015 are excepted from this policy. Consistent with this exception, as of March 31, 2024, Christopher Wright directly held 33,688 shares in a margin account. In addition, 14,500 shares indirectly held by Mr. Wright (of which he has continuing beneficial ownership of 1%) are also held in a margin account. Mr. Wright is the only individual to whom this exception applies.

"Clawback" Policy

adopted Effective October 2, 2023, we а Compensation Clawback Policy (the "Clawback Policy"), which complies with the final rules and listing standards promulgated and adopted by the SEC and Nasdaq. The Clawback Policy provides for the prompt recovery (or clawback) of certain excess incentivebased compensation received during an applicable three-year recovery period by current or former executive officers in the event we are required to prepare an accounting restatement due to material noncompliance with anv financial reporting requirement under the securities laws. Triggering events include accounting restatements to correct an error in previously issued financial statements that is material to such previously issued financial statements, or that would result in a material misstatement if the error were corrected in the current period or left uncorrected in the current period. Excess incentive-based compensation for these purposes generally means the amount of incentive-based compensation received (on or after October 2, 2023) by such executive officer that exceeds the amount of incentive-based compensation that would have been received by such executive officer had it been determined based on the restated amounts, without to paid. Incentive-based regard any taxes compensation potentially subject to recovery under the Clawback Policy is in general limited to any compensation granted, earned or vested based wholly

or in part on the attainment of one or more financial reporting measures.

In general, we may utilize a broad range of recoupment methods under the Clawback Policy. The Clawback Policy does not condition clawback on the fault of the executive officer, but we are not required to clawback amounts in limited circumstances where the Compensation Committee has made a determination that recovery would be impracticable and: (1) we have already attempted to recover such amounts but the direct expenses paid to a third-party in an effort to enforce the Clawback Policy would exceed the amount to be recovered, (2) the recovery of amounts would violate applicable home country law, or (3) the recovery would cause the non-compliance of a tax-qualified retirement plan under the Internal Revenue Code and applicable regulations. Operation of the Clawback Policy is subject to a brief phase-in process during the first few years after its effectiveness. We may not indemnify any such executive officer against the loss of such recovered compensation.

Regulatory Considerations

Effective for taxable vears beginning after December 31, 2017, the Tax Cuts and Jobs Act changed certain aspects of executive compensation, including elimination of a Company's ability to deduct "performance-based" compensation in excess of \$1 million to named executive officers under Section 162(m) of the Code. We will continue to consider tax implications in making compensation decisions and, when believed to be in the best longterm interests of our shareholders, we may provide compensation that is not fully deductible.

In making decisions about executive compensation, we also consider the impact of other regulatory provisions, including Section 409A of the Code regarding non-qualified deferred compensation and Section 280G of the Code regarding compensation pursuant to a change in control. We also consider how various elements of compensation will impact our financial results. For example, ASC Topic 718, the accounting standard that determines the cost to be recognized for equity awards, is considered when awarding stock options and restricted stock awards.

COMPENSATION COMMITTEE INTERLOCKS AND INSIDER PARTICIPATION

During 2023, Mses. Thatcher and Brinkley and Messrs. Johnson, Joyce and Wright served on the Compensation Committee. No member of the Compensation Committee was, during 2023, an officer or employee of the Company, was formerly an officer of the Company, or had any relationship requiring disclosure by the Company as a related party transaction under Item 404 of Regulation S-K under the Securities Act of 1933 (the "Securities Act"). During 2023, none of the Company's executive officers served on either the board of directors or the compensation committee of any other entity, any officers of which served on either the Board of Directors or the Compensation Committee of the Company.

COMPENSATION COMMITTEE REPORT

We have reviewed and discussed the foregoing Compensation Discussion and Analysis with management. Based on our review and discussion with management, we have recommended to the Board of Directors that the Compensation Discussion and Analysis be included in this Proxy Statement and incorporated by reference into our Annual Report on Form 10-K for the year ended December 31, 2023.

Submitted by:

Laura G. Thatcher, Chair Amy Woods Brinkley Robert D. Johnson Thomas P. Joyce, Jr. **Christopher Wright**



EXECUTIVE COMPENSATION

The following table sets forth the compensation earned by our named executive officers in the fiscal years noted.

2023 Summary Compensation Table

Name and Principal Position	Year	Salary ⁽¹⁾ (\$)	Stock Awards ⁽²⁾ (\$)	Option Awards ⁽²⁾ (\$)	Non-Equity Incentive Plan Compensation ⁽¹⁾⁽³⁾ (\$)	All Other Compensation ⁽⁴⁾ (\$)	Total Compensation (\$)
L. Neil Hunn President and Chief Executive Officer	2023 2022 2021	1,000,000 1,000,000 1,000,000	13,982,907 13,896,152 12,946,468	4,632,002 4,632,053 4,425,029	21,168,465 2,000,000 3,000,000	512,211 365,160 160,558	41,295,585 21,893,365 21,532,055
Jason P. Conley Executive Vice President and Chief Financial Officer	2023 2022 2021	675,000 605,000 590,000	3,773,437 2,649,924 2,462,374	1,250,053 874,971 849,984	843,750 756,250 885,000	149,571 140,993 89,730	6,691,811 5,027,138 4,877,088
John K. Stipancich Executive Vice President, General Counsel and Corporate Secretary	2023 2022 2021	800,000 770,000 750,000	3,471,648 2,649,924 2,437,998	1,150,007 920,000 899,989	1,000,000 962,500 1,406,250	163,687 184,500 105,432	6,585,342 5,486,924 5,599,669
Robert C. Crisci Former Executive Vice President and Chief Financial Officer	2023 2022 2021	417,583 710,000 690,000	- 4,399,999 4,095,969	- 1,499,966 1,450,038	- 887,500 1,293,750	27,809 180,055 103,322	445,392 7,677,520 7,633,079

⁽¹⁾ Amounts shown for 2023 include, as applicable, deferrals to the 401(k) plan and the Non-Qualified Retirement Plan.

- (2) The dollar values shown for 2023 represent the grant date fair values for restricted stock and option awards calculated in accordance with ASC Topic 718. The assumptions used in determining the grant date fair values of these option awards are set forth in Note 12 to our consolidated financial statements for 2023, which are included in our Annual Report on Form 10-K for the fiscal year ended 2023 filed with the SEC. There is no assurance that these amounts will be realized. The restricted stock awards are all subject to performance-based vesting criteria. The performance-based criteria for awards granted in 2023 are described in the CD&A under "Analysis of 2023 Compensation—Long-Term Stock Incentives," and the vesting schedule for awards granted in 2023 is set forth in the notes to the 2023 Outstanding Equity Awards at Fiscal Year End table below.
- (3) The amounts in this column for 2023 reflect payments made pursuant to our cash incentive program, which is described above in the CD&A under "Analysis of 2023 Compensation—Annual Cash Incentive," and were based upon base salaries as of the beginning of the year. With respect to Mr. Hunn, it also includes \$17,841,683 earned under the five-year CEO Special Long-Term Cash Incentive, plus \$1,326,782 in a company matching amount based on his deferral of a portion of such earned award, as described above in the CD&A under "CEO Special Long-Term Cash Incentive."
- ⁽⁴⁾ Amounts reported in the "All Other Compensation" column for 2023 include the following items. In respect of any of these items that constitute perquisites, the value shown is the Company's incremental cost.

Name	Club Memberships (\$)	Personal Use of Aircraft ^(a) (\$)	Company Car (\$)	Additional Medical Services (\$)	Financial Planning (\$)	Contributions to Defined Contribution Plans ^(b) (\$)
L. Neil Hunn	11,931	225,000	24,000	4,500	21,780	225,000
Jason P. Conley	9,165	-	30,000	3,500	-	106,906
John K. Stipancich	-	-	27,000	4,500	-	132,187
Robert C. Crisci	-	-	23,371	-	-	4,438

(a) The incremental cost to the Company of the personal aircraft use is calculated by using the variable operating cost (including the cost of fuel, on-board meals, landing and parking fees, related ground transportation, trip-related maintenance, and crew travel expense) net of any applicable employee reimbursement. Because the aircraft is used predominately for business travel, we do not include in the calculation the fixed costs that do not change based on usage, such as crew salaries, aircraft insurance premiums, hanger lease payments, the lease or acquisition cost of the aircraft, and exterior paint, inspection and capital improvement costs intended to cover a multiple-year period. Maintenance costs incurred pursuant to contractual arrangements with the engine manufacturer, avionics manufacturer, and auxiliary power unit manufacturer are also excluded from the calculation.

^(b) Reflects contributions to the Non-Qualified Retirement Plan and the 401(k) plan.

2023 Grants of Plan-Based Awards

The following table sets forth certain information with respect to grants of plan-based awards to the named executive officers for the fiscal year ended December 31, 2023.

		Payou Ince		d Possible lon-Equity Awards ⁽¹⁾	Estimated Payouts Equity In Plan Av	Under	All Other Option Awards:Number	Exercise or	
Name	Grant Date	Threshold (\$)	Target (\$)	Maximum (\$)	Threshold (#)	Target (#)	of Securities Underlying Options(#)	Base Price of Option Awards (\$/Sh)	
L. Neil Hunn	03/14/2023 03/14/2023 03/14/2023	500,000	2,000,000	2,000,000	,	32,665	35,928	³⁾ 428.07	13,982,907 4,632,002
Jason P. Conley	03/14/2023 03/14/2023 03/14/2023	210,937	843,750	843,750	1,542	8,815	9,6960	3) 428.07	3,773,437 1,250,053
John K. Stipancich	03/14/2023 03/14/2023 03/14/2023	250,000	1,000,000	1,000,000	1,419	8,110	8,9200	³⁾ 428.07	3,471,648 1,150,007

Robert C. Crisci

(1) For an explanation of the material terms, refer to the CD&A section above captioned "Analysis of 2023 Compensation-Annual Cash Incentive." Amounts paid under this program for 2023 are set forth in the 2023 Summary Compensation Table.

- (2) The performance restricted shares awarded to the named executive officers generally vest in March 2026. All awards are subject to the performance criteria described in the CD&A under "Analysis of 2023 Compensation-Long-Term Stock Incentives." The threshold payout represents the number of shares that would vest upon the satisfaction of the threshold level of performance for one of the two performance criteria. No maximum payout is provided as there is no incremental payout in the event the target level of performance is exceeded. Dividends on restricted shares will be paid only if the shares are earned by performance.
- (3) The stock options awarded to the named executive officers generally vest in March 2026. All stock options expire on the tenth anniversary of the grant. The exercise price of the stock options is 100% of the fair market value of our common stock on the date of grant.

⁽⁴⁾ The dollar values reflect the grant date fair value of the awards as calculated in accordance with ASC Topic 718.



2023 Outstanding Equity Awards at Fiscal Year End

The following table sets forth certain information with respect to outstanding equity awards at December 31, 2023 for the named executive officers.

		Option Awa	rds			S	tock Awards	
Name	Number of Securities Underlying Unexercised Options# Exercisable		Option Exercise Price (\$)	Option Expiration Date	Number of Shares or Units of Stock That Have Not Vested(#)	Stock	Equity Incentive Plan Awards: Number of Unearned Shares, Units or Other Rights That Have Not Vested(#)	Equity Incentive Plan Awards: Market or Payout Value of Unearned Shares, Units or Other Rights that Have Not Vested (\$) ⁽¹⁾
L. Neil Hunn	30,000 30,000 40,000 60,000 60,000 57,068	41,044(3)	185.75 185.42 275.69 270.30 372.60 413.15 464.52	11/17/2024 11/17/2025 01/19/2027 01/19/2028 01/15/2029 01/14/2030 01/13/2031 01/12/2032 03/14/2033			62,068 ⁽ⁱ	⁵⁾⁽¹⁰⁾ 33,837,612
Jason P. Conley	6,000 6,000 10,000 12,000 14,300 11,078 4,555	7,753(3)	170.61 185.42 275.69 270.30 372.60 413.15 464.52	03/11/2025 03/09/2026 01/19/2027 01/19/2028 01/15/2029 01/14/2030 01/13/2031 01/12/2032 03/14/2033			14,4220	⁷)(10) 7,862,442
John K. Stipancich	4,500 15,000 15,000 11,414 4,823	8,152(3)	270.30 372.60 413.15 464.52	06/09/2027 01/19/2028 01/15/2029 01/14/2030 01/13/2031 01/12/2032 03/14/2033			13,717(³⁾⁽¹⁰⁾ 7,478,097
Robert C. Crisci	5,000 18,799 7,771	,	372.60 413.15	01/15/2029 01/14/2030 01/13/2031 01/12/2032			9,310 ⁽ⁱ	9)(10) 5,075,533

⁽¹⁾ Calculated by multiplying \$545.17, the closing market price of our common stock on December 29, 2023, by the number of restricted shares that have not vested.

⁽²⁾ These stock options were granted on January 13, 2021 with unexercisable shares vesting in January 2024.

⁽³⁾ These stock options were granted on January 12, 2022 with unexercisable shares vesting in January 2025.

⁽⁴⁾ These stock options were granted on March 14, 2023 with unexercisable shares vesting in March 2026.

⁽⁵⁾ These stock options were granted on January 14, 2021 with unexercisable shares vesting in January 2024.

- (6) This represents multiple restricted stock awards with the remaining shares of each grant vesting, subject to certification that applicable Company performance conditions have been met, as follows:
- (I) 29,403 shares granted on January 12, 2022 and vesting in November 2024; and
- (II) 32,665 shares granted on March 14, 2023 and vesting in March 2026.
- (7) This represents multiple restricted stock awards with the remaining shares of each grant vesting, subject to certification that applicable Company performance conditions have been met, as follows:
- (I) 5,607 shares granted on January 12, 2022 and vesting in November 2024; and
- (II) 8,815 shares granted on March 14, 2023 and vesting in March 2026.
- (8) This represents multiple restricted stock awards with the remaining shares of each grant vesting, subject to certification that applicable Company performance conditions have been met, as follows:
- (I) 5,607 shares granted on January 12, 2022 and vesting in November 2024; and
- (II) 8,110 shares granted on March 14, 2023 and vesting in March 2026.
- (9) 9,310 shares granted on January 12, 2022 and vesting in November 2024.
- ⁽¹⁰⁾ For all restricted stock awards granted, the vesting only occurs if the Compensation Committee certifies our Company's attainment of related performance goals.



	Option Aw	ards	Stock Awar	ds
Name	Number of Shares Acquired on Exercise(#)	Value Realized Upon Exercise (\$)	Number of Shares Acquired on Vesting(#)	Value Realized on Vesting (\$)
L. Neil Hunn	35,000	13,210,428	31,336	16,205,412
Jason P. Conley	5,000	1,830,414	2,980	1,541,107
John K. Stipancich	-	-	2,951	1,526,110
Robert C. Crisci	45,000	9,784,517	4,957	2,563,513

2023 Option Exercises and Stock Vested

No Pension Benefits

None of our named executive officers participates in a Company-sponsored defined-benefit pension plan.

2023 Non-Qualified Deferred Compensation

Pursuant to our Company's Non-Qualified Retirement Plan, named executive officers may defer base salary and payments earned under the cash incentive program. Deferral elections are made by eligible executives before the beginning of each year for amounts to be earned in the following year. The executive may invest such amounts in funds that are substantially similar to those available under the 401(k) plan.

The following table sets forth certain information with respect to the Non-Qualified Retirement Plan for our named executive officers during the fiscal year ended December 31, 2023.

Name	Executive Contributions in Last FY ⁽¹⁾ (\$)	Registrant Contributions in Last FY ⁽²⁾ (\$)	Aggregate Earnings in Last FY ⁽³⁾ (\$)	Aggregate Withdrawals/ Distributions ⁽⁴⁾ (\$)	Aggregate Balance at Last FYE ⁽⁵⁾ (\$)
L. Neil Hunn	370,000	200,250	176,944	(495,972)	1,025,751
Jason P. Conley	269,363	82,156	299,917	(34,974)	3,035,565
John K. Stipancich	105,750	107,437	143,172	-	1,406,958
Robert C. Crisci	5,917	444	218,333	(1,484,407)	-

⁽¹⁾ Amounts reflect participant deferrals under the Non-Qualified Retirement Plan during the fiscal year ended December 31, 2023 and all of these amounts are included in the Summary Compensation Table above in the "Salary" or "Non-Equity Incentive Plan Compensation" column as applicable.

- ⁽²⁾ The amounts are included in the Summary Compensation Table in the "All Other Compensation" column.
- ⁽³⁾ No portion of these earnings was included in the Summary Compensation Table because the Non-Qualified Retirement Plan does not provide for "above-market" or preferential earnings as defined in applicable SEC rules.
- ⁽⁴⁾ With respect to Mr. Crisci, \$1,159,579 of the amount in this column was reported in previous years' Summary Compensation Tables.
- ⁽⁵⁾ Of the amounts reflected in this column, the following portions were reported in previous years' Summary Compensation Tables for the named executive officers: Mr. Hunn, \$1,025,751; Mr. Conley, \$1,603,746; and Mr. Stipancich, \$997,078.

Potential Payments upon Termination or Change in Control

The offer letters with Messrs. Hunn and Stipancich provide for certain benefits in the event of the termination of the officer's employment under certain conditions. The amount of the benefits varies depending on the reason for termination, as explained below. In no event will excise tax gross-ups be paid in regard to a termination of employment related to a change in control.

Offer Letters to Messrs. Hunn and Stipancich, and Special Long-Term Cash Incentive Arrangement with Mr. Hunn

Mr. Hunn. Pursuant to an offer letter dated August 18, 2011, if Mr. Hunn's employment were to be terminated without cause, he would be entitled to receive one year of medical benefit coverage and a severance payment equal to his then-current annual base salary. In addition, Mr. Hunn is party to a long-term cash incentive arrangement, the material terms of which may be found in the CD&A section above captioned "Analysis of 2023 Compensation—CEO Special Long-Term Cash Incentive".

Mr. Stipancich. Pursuant to an offer letter dated June 17, 2016, if Mr. Stipancich's employment were to be terminated without cause, he would be entitled to receive one year of medical benefit coverage and a severance payment equal to his then-current annual base salary, plus a pro-rated bonus based upon Company performance.

Summary of Termination Payments and Benefits

The following tables summarize the value of the termination payments and benefits that each of our named executive officers employed by Roper as of year-end would receive if he had terminated employment on December 31, 2023 under the circumstances shown. Scenarios for termination for cause, voluntary resignation, and retirement have not been included because, in those circumstances, no severance or other additional payments would be made to named executive officers. Other than with respect to Mr. Hunn's Special Long-Term Cash Incentive Award, scenarios for termination due to death or disability have not been included because they do not discriminate in scope, terms or operation in favor of named executive officers compared to the benefits offered to all salaried employees.



L. NEIL HUNN

	T	ermination Scenario	
Potential Payments Upon Termination or Change in Control	By Employee For Good Reason	By Company Without Cause	Change in Control ⁽¹⁾
Cash payments	\$-	\$ 1,000,000	\$ 1,000,000
Payments related to Long-Term Cash Incentive Award ⁽²⁾	17,842,000	17,842,000	17,842,000
Accelerated Equity Awards ⁽³⁾⁽⁴⁾			
2021 Stock Option Grant	-	-	6,261,973
2022 Stock Option Grant	-	-	3,310,199
2023 Stock Option Grant	-	-	4,207,169
2022 Restricted Stock Grant	-	-	16,029,634
2023 Restricted Stock Grant	-	-	17,807,978
Continued Medical Benefits	-	25,835	25,835
Total	\$17,842,000	\$18,867,835	\$66,484,788

JASON P. CONLEY

	T	ermination Scenario		
Potential Payments Upon Termination or Change in Control	By Employee For Good Reason	By Company Without Cause		nange in control ⁽¹⁾
Cash payments	\$ -	\$ -	\$	-
Accelerated Equity Awards ⁽³⁾⁽⁴⁾				
2021 Stock Option Grant	-	-	6	01,483
2022 Stock Option Grant	-	-	6	25,279
2023 Stock Option Grant	-	-	1,1	35,402
2022 Restricted Stock Grant	-	-	3,0	56,768
2023 Restricted Stock Grant	-	-	4,8	05,674
Continued Medical Benefits	-	-		-
Total	\$ -	\$ -	\$10,2	24,606

JOHN K. STIPANCICH

	Termination Scenario				
Potential Payments Upon Termination or Change in Control	By Employee For Good Reason	By Company Without Cause	Change in Control ⁽¹⁾		
Cash payments	\$ -	\$1,800,000	\$ 1,800,000		
Accelerated Equity Awards ⁽³⁾⁽⁴⁾					
2021 Stock Option Grant	-	-	636,864		
2022 Stock Option Grant	-	-	657,459		
2023 Stock Option Grant	-	-	1,044,532		
2022 Restricted Stock Grant	-	-	3,056,768		
2023 Restricted Stock Grant	-	-	4,421,329		
Continued Medical Benefits	-	25,835	25,835		
Total	\$ -	\$1,825,835	\$11,642,787		

⁽¹⁾ Assumes employment is terminated involuntarily without cause.

- (2) The amounts in this row represent the actually earned amount of Mr. Hunn's Special Long-Term Cash Incentive Award deemed to have been payable under the above scenarios if they had occurred on December 29, 2023 (and prior to Mr. Hunn's actual earning of the award payout). The maximum amount to be paid under the Special Long-Term Cash Incentive Award is \$18,605,000. An amount of \$17,842,000 was actually earned under the award as of December 31, 2023. Mr. Hunn has deferred his receipt of a portion of the long-term incentive amount. As a result, he received an approximate 7.5% match (\$1,326,782) on the amount of the special long-term cash incentive award that he earned. In general, under each scenario, disclosure is provided because Mr. Hunn was entitled to a pro-rated portion of the five-year award, which at December 29, 2023, was assumed to be the full 100% of the award. In the event of Mr. Hunn's death or disability, the award would have remained outstanding, and upon the certification of the performance criteria by the Compensation Committee at the conclusion of the performance period, the amount earned would have been paid to Mr. Hunn's estate.
- ⁽³⁾ Based on closing market price of our common stock on December 29, 2023 of \$545.17 per share.
- ⁽⁴⁾ Under the terms of our 2016 and 2021 Incentive Plans, if within two years after a change in control, employment is terminated by the employee for good reason or by the acquirer without cause, or if the acquirer does not assume the awards upon a change in control, (i) outstanding stock options become fully exercisable, (ii) time-based vesting restrictions on outstanding restricted stock awards lapse, and (iii) the target payout opportunities on outstanding performance-based restricted stock awards shall be deemed to have been fully earned (subject to the conditions provided in the 2016 and 2021 Incentive Plans).

CEO Pay Ratio

As required by SEC rules, we compared the total compensation of our CEO in 2023 to that of our median employee for the same period. Through our core human capital management system with supplementation from manual inputs, we collected information for our global workforce of 16,810 employees (10,885 of which are based in the United States), including our full-time, part-time and temporary workers, and excluded our employees in Germany (92) and France (90) under the de minimis exemption.

We identified our median employee as of December 31, 2023 by applying a consistent compensation measure for the period from January 1, 2023 to December 31, 2023 across our global employee population—annual salary or hourly pay, bonus and commissions (excluding equity compensation because inclusion of such would have had no impact on the determination of the median employee). We annualized the compensation for our full-time and part-time employees who were newly-hired in 2023. Our median employee's total 2023 compensation was \$93,861 and our CEO's was \$41,314,583 (\$18,998 more than as reported in the Summary Compensation Table above due to the inclusion of certain employee benefits). Accordingly, our 2023 CEO to Median Employee Pay Ratio was 440:1.

SEC rules for identifying the median employee permit companies to adopt a variety of methodologies, to apply certain exclusions, and to make reasonable estimates and assumptions that reflect their employee populations and compensation practices. Consequently, the pay ratios reported by other companies may not be comparable to the pay ratio reported by Roper.



Pay Versus Performance

As required by SEC Rules, we are providing the following information about the relationship between certain executive compensation and certain financial performance of our Company, illustrating pay versus performance, or PVP. For its Company Selected Measure ("CSM") and an additional measure to show in this table, the Company has chosen Adjusted Free Cash Flow and Adjusted EBITDA, respectively.

PAY VERSUS PERFORMANCE

	Summary		Average Summary Compensation	Average Compensation	Value of Initial Fix Investment Ba		Adjuste Fre		
Year	Compensation Table Total for PEO	Compensation Actually Paid to PEO	Table Total for Non-PEO NEOs	Actually Paid to Non-PEO NEOs	Total Shareholder Return	S&P 500 IT	Net Income \$ millions	Cash Flow \$ millions	Adjusted EBITDA \$ millions
2023	\$41,295,585	\$58,797,192	\$4,574,182	\$7,665,126	\$157	\$219	\$1,384	\$1,962	\$2,511
2022	\$21,893,365	\$ 8,358,572	\$6,063,861	\$3,431,516	\$124	\$139	\$4,545	\$1,490	\$2,170
2021	\$21,532,055	\$34,591,237	\$6,036,612	\$8,448,612	\$140	\$194	\$1,153	\$1,598	\$1,944
2020	\$19,078,951	\$36,516,078	\$4,984,588	\$9,144,533	\$122	\$144	\$ 950	\$1,273	\$1,590

⁽¹⁾ The principal executive officer ("PEO") for each of 2023, 2022, 2021 and 2020 (each a "Covered Year") is L. Neil Hunn.

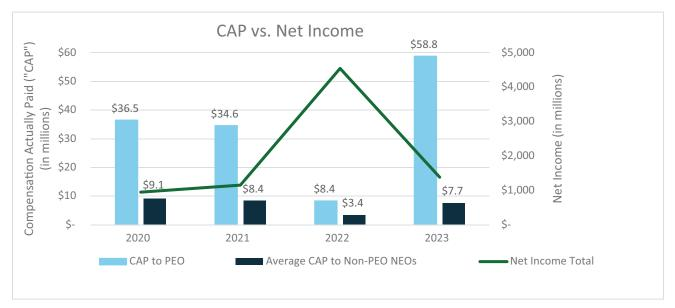
⁽²⁾ The non-PEO named executive officers (the "other NEOs") for each Covered Year are Jason P. Conley, Robert C. Crisci and John K. Stipancich. Mr. Crisci served as Chief Financial Officer until February 1, 2023, at which time Mr. Conley began serving as Chief Financial Officer.

(3) Adjusted Free Cash Flow and Adjusted EBITDA are presented on a continuing operations basis and an adjusted (non-GAAP) basis. Reconciliations of these non-GAAP financial measures to the most comparable GAAP measures and other related information is available in "Appendix A—Reconciliations, Tables 1 and 2".

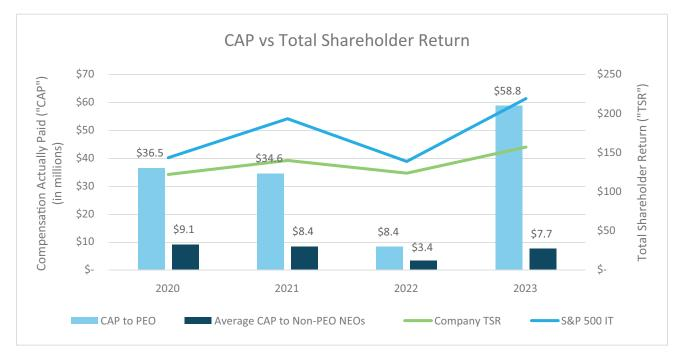
Compensation Actually Paid ("CAP") illustrated in the table above is calculated by making the following adjustments from the Summary Compensation Table ("SCT") totals as follows:

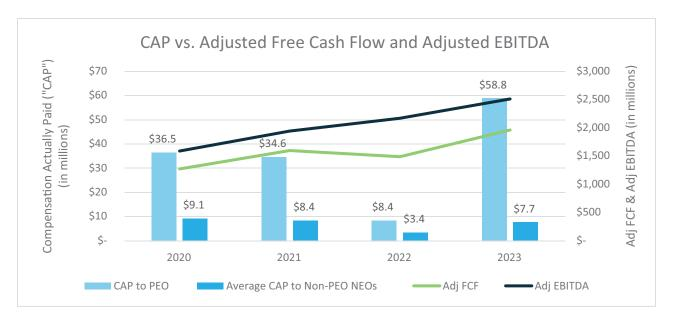
Item and Value—Added (Deducted)	2023
For PEO:	
-SCT "Stock Awards" column value	(13,982,907)
-SCT "Option Awards" column value	(4,632,002)
+ Covered Year-end fair value of outstanding equity awards granted in Covered Year	25,286,777
+/- change in fair value (from prior year-end to Covered Year-end) of outstanding equity awards granted prior to Covered Year	8,470,421
+/- change in fair value (from prior year-end to vesting date) of equity awards granted prior to Covered Year and vested in Covered Year	2,359,319
For Non-PEO Named Executive Officers (Average):	
-SCT "Stock Awards" column value	(2,415,028)
-SCT "Option Awards" column value	(800,020)
+ Covered Year-end fair value of outstanding equity awards granted in Covered Year	4,367,374
+/- change in fair value (from prior year-end to Covered Year-end) of outstanding equity awards granted prior to Covered Year	1,662,753
+/- change in fair value (from prior year-end to vesting date) of equity awards granted prior to Covered Year and vested in Covered Year	275,866

The charts below describe the relationship between the PEO and other NEOs' CAP to Net Income, to cumulative Company Total Shareholder Return, and to the Company's two Company-selected measures, Adjusted Free Cash Flow and Adjusted EBITDA, plus the relationship between cumulative Company Total Shareholder Return and cumulative Peer Group Total Shareholder Return.



- (1) In 2022, the Company's Net Income included a gain of \$3,356 million related to the disposition of discontinued operations, net of tax.
- (2) In 2023, the Compensation Actually Paid to the PEO includes \$17.8 million earned under the five-year CEO Special Long-Term Cash Incentive, plus \$1.33 million in a company matching amount based on his deferral of a portion of such award, as described above in the CD&A under "CEO Special Long-Term Cash Incentive."





The following table lists the three financial performance measures that we believe represent the most important financial performance measures we used to link compensation actually paid to our named executive officers for 2023 to our performance:

Adjusted Free Cash Flow
Adjusted EBITDA
Adjusted Net Earnings

PROPOSAL 2: ADVISORY VOTE TO APPROVE THE COMPENSATION OF THE COMPANY'S NAMED EXECUTIVE **OFFICERS**

Pursuant to Section 14A of the Exchange Act, we are seeking your advisory vote approving the compensation of our named executive officers as disclosed in this Proxy Statement. We believe that our executive compensation program is structured in the best manner possible to support our business objectives, evidenced by the superior long-term returns we continue to deliver to our shareholders. Over the past 5 and 10 years, our compound annual return to shareholders was 16.0% and 15.3%, respectively, compared to the S&P 500's return over the same periods of 15.7% and 12.0%, respectively.

Our executive compensation program is designed to provide competitive total compensation that is tied to the achievement of Company performance objectives and to attract, motivate and retain individuals who will build long-term value for our shareholders. See the "Proxy Statement Summary" and "Compensation Discussion and Analysis" above for key characteristics of our executive compensation program.

We are seeking shareholder approval of the following resolution:

RESOLVED, that the compensation paid to the Company's named executive officers as disclosed pursuant to the compensation disclosure rules of the SEC, including the Compensation Discussion and Analysis, the compensation tables and the related material disclosed in this Proxy Statement is hereby APPROVED.

The vote on this proposal is advisory and non-binding; however, the Compensation Committee and our Board will review the results of the vote and consider them when making future determinations regarding our executive compensation program. We conduct this Say-on-Pay vote annually, and we expect to hold our next Say-on-Pay vote at the 2025 Annual Meeting.

The Board recommends a vote "FOR" the resolution approving, on an advisory basis, the compensation of the Company's named executive officers.



AUDIT COMMITTEE REPORT

The Audit Committee of the Board of Directors is currently comprised of five non-employee directors, each of whom has been determined by the Board of Directors to be independent under the Nasdaq and SEC rules. The Audit Committee's responsibilities are set forth in its charter.

The Audit Committee oversees and reviews with the full Board of Directors any issues with respect to the Company's financial statements, the structure of the Company's legal and regulatory compliance, the performance and independence of the Company's independent registered public accounting firm and the performance of the Company's internal audit function. The Committee retains the Company's independent registered public accounting firm to undertake appropriate reviews and audits of the Company's financial statements, determines the compensation of the independent registered public accounting firm, and pre-approves all of their services. The Committee also periodically reviews the work performed by other public accounting firms retained by the Company to provide various financial and information technology services. The Company's management is primarily responsible for the Company's financial reporting process and for the preparation of the independent registered public accounting firm by discussing the overall scope and specific plans for their audits, the results of their examinations, their evaluations of the Company's internal accounting controls and the overall quality of the Company's financial reporting. The Audit Committee may delegate its duties and responsibilities to a sub-committee of the Committee.

The Audit Committee maintains oversight of the Company's internal audit function by evaluating the appointment and performance of the Company's Vice President of internal audit and periodically meeting with this individual to receive and review reports of the work of the Company's internal audit department. The Audit Committee meets with management on a regular basis to discuss any significant matters, internal audit recommendations, policy or procedural changes and risks or exposures, if any, that may have a material effect on the Company's financial statements.

The Audit Committee: (i) appointed and retained PricewaterhouseCoopers LLP ("PwC") as the Company's independent registered public accounting firm for the fiscal year ended December 31, 2023; (ii) reviewed and discussed with the Company's management the Company's audited financial statements for the fiscal year ended December 31, 2023; (iii) discussed with PwC the matters required to be discussed by the Auditing Standard No. 1301, "*Communication with Audit Committees*," issued by the Public Company Accounting Oversight Board (the "PCAOB"); (iv) received the written disclosures and the letter from PwC required by PCAOB Ethics and Independence Rule 3526, "*Communications with Audit Committees Concerning Independence*," and has discussed with PwC its independence from the Company and its management; (v) discussed with PwC the quality of the Company's financial reporting; and (viii) reviewed and discussed with PwC the results of the audit of the effectiveness of internal control over financial reporting in accordance with Section 404 of the Sarbanes-Oxley Act of 2002 (the "Sarbanes-Oxley Act").

In reliance on the reviews, reports and discussions referred to above, the Audit Committee recommended to the Board of Directors, and the Board of Directors has approved, that the audited financial statements be included in the Company's Annual Report on Form 10-K for the fiscal year ended December 31, 2023, for filing with the SEC.

AUDIT COMMITTEE

Richard F. Wallman, Chair Irene M. Esteves Thomas P. Joyce, Jr. Christopher Wright

The foregoing report and other information provided above regarding the Audit Committee should not be deemed incorporated by reference by any general statement incorporating by reference this Proxy Statement into any filing under the Securities Act or the Exchange Act, except to the extent that Roper specifically incorporates this information by reference, and shall not otherwise be deemed filed under either the Securities Act or the Exchange Act.

INDEPENDENT PUBLIC ACCOUNTANT'S FEES

Set forth below are the professional fees billed by PwC for the fiscal years ended December 31, 2023 and 2022. It is the Audit Committee's policy that all services performed by and all fees paid to the independent registered public accounting firm require the Audit Committee's prior approval. As such, all audit, audit-related, tax, and other fees were pre-approved by the Audit Committee.

	Dollars in Thousands			
Fees	FY 2023	FY 2022		
Audit Fees ⁽¹⁾	\$5,546	\$ 6,856		
Audit-Related Fees ⁽²⁾	1,934	4,248		
Tax Fees ⁽³⁾	840	450		
All Other Fees ⁽⁴⁾	-	5		
Total Fees	\$8,320	\$11,559		

(1) Aggregate fees from PwC for audit or review services in accordance with the standards of the PCAOB and fees for services, such as statutory audits and review of documents filed with the SEC. Audit fees also include fees paid in connection with services required for compliance with Section 404 of the Sarbanes-Oxley Act.

(2) Aggregate fees from PwC for assurance and related services which primarily include, with respect to 2023, due diligence on acquisition targets and additional services related to the sale of a majority interest in our industrial businesses in 2022, and, with respect to 2022, due diligence on acquisition targets and services related to the sale of a majority interest in our industrial businesses.

(3) Tax fees include tax compliance, assistance with tax audits, tax advice and tax planning data.

⁽⁴⁾ All other fees include XBRL tagging services.

As required by Section 10A(i)(1) of the Exchange Act, all audit and non-audit services to be performed by our independent registered public accounting firm must be approved in advance by the Audit Committee, subject to certain exceptions relating to non-audit services accounting for less than five percent of the total fees paid to our independent registered public accounting firm which are subsequently ratified by the Audit Committee. In addition, pursuant to Section 10A(i)(3) of the Exchange Act, as amended, the Audit Committee has established procedures by which the Chair of the Audit Committee may pre-approve such services, provided the Chair subsequently reports the details of the services to the full Audit Committee. All audit-related fees, tax fees and all other fees, as described in the table above, were approved by the Audit Committee.

PROPOSAL 3: RATIFICATION OF THE APPOINTMENT OF PRICEWATERHOUSECOOPERS LLP AS OUR INDEPENDENT **REGISTERED PUBLIC ACCOUNTING FIRM FOR THE YEAR** ENDING DECEMBER 31, 2024

The Audit Committee has appointed PwC as our independent registered public accounting firm for the year ending December 31, 2024. Our Board of Directors recommends that the shareholders ratify this appointment. PwC has been our Company's independent registered public accounting firm since May 2002. One or more representatives of PwC are expected to be present at the Annual Meeting and will be given the opportunity to make a statement if they so desire and respond to appropriate questions of shareholders in attendance. If this proposal does not pass, the selection of our independent registered public accounting firm will be reconsidered by the Audit Committee and the Board of Directors. Even if the proposal passes, the Audit Committee may decide to select another firm at any time.

The Board of Directors recommends a vote "FOR" the approval of the ratification of the appointment of PricewaterhouseCoopers LLP as our independent registered public accounting firm for the year ending December 31, 2024.



PROPOSAL 4: SHAREHOLDER PROPOSAL

Mr. John Chevedden, 2215 Nelson Avenue, No. 205, Redondo Beach, California 90278, holder of at least 10 shares of Roper Technologies, Inc. common stock, submitted the following proposal.

Proposal 4—Simple Majority Vote



Shareholders request that our board take each step necessary so that each voting requirement in our charter and bylaws (that is explicit or implicit due to default to state law) that calls for a greater than simple majority vote be replaced by a requirement for a majority of the votes cast for and against applicable proposals, or a simple majority in compliance with applicable laws. If necessary this means the closest standard to a majority of the votes cast for and against such proposals consistent with applicable laws. This includes making the necessary changes in plain English.

Shareholders are willing to pay a premium for shares of companies that have excellent corporate governance. Supermajority voting requirements have been found to be one of 6 entrenching mechanisms that are negatively related to company performance according to "What Matters in Corporate Governance" by Lucien Bebchuk, Alma Cohen and Allen Ferrell of the Harvard Law School. Supermajority requirements are used to block initiatives supported by most shareowners but opposed by a status quo management.

This proposal topic won from 74% to 88% support at Weyerhaeuser, Alcoa, Waste Management, Goldman Sachs, FirstEnergy, McGraw-Hill and Macy's. These votes would have been higher than 74% to 88% if more shareholders had access to independent proxy voting advice. This proposal topic also received overwhelming 98%-support each at the 2023 annual meetings of American Airlines (AAL) and The Carlyle Group (CG).

The overwhelming shareholder support for this proposal topic at hundreds of major companies raises the question of why Roper Technologies had not initiated this proposal topic on its own.

Please vote yes: Simple Majority Vote—Proposal 4

Board of Directors' Response to the Shareholder Proposal

The Board of Directors has considered the proposal set forth above relating to the removal of supermajority voting standards in our amended and restated certificate of incorporation and amended and restated by-laws and has determined to make no voting recommendation with respect to the proposal to our stockholders. The proposal is advisory in nature only. Stockholders should note that approval of this proposal would not, by itself, implement a majority voting standard as described in the proposal.

The affirmative vote of a majority of the voting power of the shares present in person or represented by proxy at a meeting and entitled to vote on the subject matter is the voting standard for nearly all matters voted upon by our stockholders. The only supermajority voting standard in our governing documents is set forth in our amended and restated by-laws. That provision requires the vote of at least sixty-six and two-thirds percent (66-2/3%) of the number of shares of stock entitled to vote present in person or by proxy to amend the by-laws. We believe higher voting requirements are appropriate in limited circumstances because certain fundamental matters should require broad support and consensus from our stockholders. In addition, under a majority voting standard as proposed, holders of a minority of our outstanding shares could approve certain fundamental corporate changes without broad stockholder support, as a mere majority of the votes cast at a meeting could in many cases represent significantly less than a majority of our shares outstanding.

However, we recognize that some stockholders prefer a universal majority voting standard. As such, we want to use this proposal as an opportunity for stockholders to express their views on this subject. We will consider the voting results on this proposal, together with additional stockholder input received in the course of our regular stockholder engagement program, in our future deliberations regarding the appropriate voting standards within our amended and restated by-laws.

THE BOARD OF DIRECTORS TAKES NO POSITION AND MAKES NO RECOMMENDATION ON THIS PROPOSAL. PROXIES RETURNED WITHOUT VOTING INSTRUCTIONS WILL BE VOTED **ABSTAIN ON THIS PROPOSAL.**



ANNUAL MEETING AND VOTING INFORMATION

Our Company is soliciting the enclosed proxy for use at the 2024 Annual Meeting of Shareholders. This Proxy Statement and the enclosed proxy card are being mailed or otherwise made available to shareholders on or about April 26, 2024.

We are concurrently mailing or making available to shareholders a copy of our 2023 Annual Report, which includes our Annual Report on Form 10-K for the fiscal year ended December 31, 2023. Our Annual Report on Form 10-K and its exhibits are available at www.sec.gov. Our 2023 Annual Report and Annual Report on Form 10-K are not part of these proxy soliciting materials.

This Proxy Statement contains important information for you to consider when deciding how to vote. Please read this information carefully.

Q: When is the Annual Meeting?

A: Date & Time:

Wednesday, June 12, 2024 at 10:00 a.m. (Eastern) (and at any postponement or adjournments thereof)

Place:

The Westin Sarasota 100 Marina View Drive Sarasota, Florida 34236

Q: What is the purpose of this meeting?

- A: This is the Annual Meeting of our shareholders. At this meeting, we will be voting on the following matters:
 - 1. The election of ten directors;
 - Approval of, on a non-binding advisory basis, the compensation of our named executive officers;
 - Ratification of the appointment of PricewaterhouseCoopers LLP as our independent registered public accounting firm for 2024; and
 - 4. Vote on a shareholder proposal if properly presented at the meeting.

Our Board of Directors strongly encourages you to exercise your right to vote on these matters. Your vote is important. Voting early by Internet, telephone, or mailing proxy or voting instruction card helps ensure that we receive a quorum of shares necessary to hold the meeting.

Q: What happens if additional matters are presented at the Annual Meeting?

A. We are not aware of any matters to be acted upon at the Annual Meeting other than the proposals described in this Proxy Statement. The Board of Directors has named Michael R. Peterson and John K. Stipancich as proxy holders for this Annual Meeting. If for any reason a director nominee is not available as a candidate, the proxy holders may vote your shares for another candidate who may be nominated by the Board, or the Board may reduce its size.

All shares of our common stock represented by properly executed and unrevoked proxies will be voted by the person named as proxy holder in accordance with the instruction given. If no instructions are indicated on a proxy, properly executed proxies will be voted as follows:

FOR each director nominee;

FOR the approval of the compensation of our named executive officers; and

FOR the appointment of PricewaterhouseCoopers LLP as our independent registered public accounting firm for 2024.

With respect to the shareholder proposal, proxies returned without voting instructions will be voted *ABSTAIN* on the proposal.

Q: Who may vote at the Annual Meeting?

A: Only shareholders of record at the close of business on the record date will be entitled to vote at the Annual Meeting or any postponed or adjourned meeting, and these shareholders will be entitled to vote whether or not they have transferred any of their shares of Roper common stock since that date.

Q: What is the record date?

A: Our Board has established the close of business on April 18, 2024 as the record date to determine the shareholders of record entitled to receive a notice of, and to vote at, our Annual Meeting or any postponement or adjournment thereof. On the record date, there were 107,040,597 shares of our common stock, \$0.01 par value, outstanding and entitled to vote. Each share of our common stock is entitled to one vote that may be voted on each matter to be acted upon at this Annual Meeting.

Q: What is a shareholder of record?

A: A shareholder of record or a registered shareholder is a shareholder whose ownership of Roper Technologies, Inc. common stock is reflected directly on the books and records of our transfer agent, Computershare Trust Company, N.A. If you are a shareholder of record, we are providing these materials directly to you.

If you hold your shares of common stock through a bank, broker, or other intermediary, you are considered the "beneficial owner" of those shares held in "street name," and you are not a shareholder of record. The shareholder of record of the shares is your bank, broker, or other intermediary. If your shares are held in street name, these proxy materials have been forwarded to you by your bank, broker, or other intermediary. As the beneficial owner, you have the right to instruct that institution on how to vote the shares you beneficially own.

Q: How can I submit my vote?

A: There are four ways to vote: by Internet, by telephone, by mail or in person. Submitting your proxy by Internet, telephone, or mail will not affect your right to attend the Annual Meeting and change your vote. Unless you are voting in person, your vote must be received by 11:59 p.m. Eastern Time on June 11, 2024.

- **By Internet.** Have your proxy card available and log on to www.proxypush.com/ROP.
- By Telephone. Have your proxy card available and call 866-829-5176 toll free (US only) from a touchtone telephone.
- **By Mail.** Mark, date, sign, and promptly mail the enclosed proxy card in the postage-paid envelope provided for mailing in the United States.
- In Person. You may vote by ballot in person at the Annual Meeting. Bring your proxy card if you received one by mail, otherwise we will provide shareholders of record a ballot at the Annual Meeting.

If your shares are held by a bank, broker, or other intermediary, that institution will provide voting instructions with the proxy materials. Please follow the voting instructions that you receive from that institution. Additionally, if you plan to vote in person at the Annual Meeting and your shares are held by a bank, broker, or other intermediary, you must obtain proof of stock ownership as of the record date and have a valid legal proxy from the institution that holds your shares.

Q: What is a broker non-vote?

A: If your shares are held in street name through a bank, broker, or other intermediary, you must provide voting instructions to that institution. Under the rules of the Nasdaq Global Select Market, if you do not provide voting instructions, the institution may vote in its discretion on routine proposals, but not on non-routine proposals, or leave the shares unvoted, which is called a "broker non-vote."

The following proposals are not considered routine proposals, so banks, brokers, and other intermediaries do not have discretionary authority to vote on these matters if they have not received voting instructions from you: (i) the election of directors; (ii) the advisory vote on the approval of the compensation of our named executive officers; and (iii) the shareholder proposal. The ratification of the appointment of the independent registered public accounting firm is considered a routine proposal, so if you do not provide voting instructions, the institution holding your shares may either leave the shares unvoted or vote the shares in its discretion. If your shares are held through a bank, broker, or other intermediary, please follow the voting instructions that you



receive from that institution. The institution will be unable to vote your shares on any of the proposals except the appointment of PwC unless you have provided voting instructions.

Q: How are broker non-votes and abstentions treated?

A: Broker non-votes are not treated as votes cast for purposes of the election of directors, so they will have no effect on the election of directors. Broker non-votes are not treated as entitled to vote for all other matters proposed for a vote at the meeting, so they will have no effect on those matters. Abstentions are not treated as votes cast for purposes of the election of directors, so they will have no effect on the election of directors. Abstentions are treated as present and entitled to vote so they will have the effect of a vote cast against the approval for all other matters proposed for a vote at the meeting.

Q: What constitutes a quorum?

A: To conduct business at our Annual Meeting, we must have a quorum of shareholders present. A quorum is present when a majority of the outstanding shares of stock entitled to vote as of the record date are represented in person or by proxy. Broker non-votes and abstentions will be counted toward the establishment of the quorum. If there is an insufficient number of shares represented for a quorum or to approve any proposal at the Annual Meeting, the Annual Meeting may be postponed or adjourned to permit the further solicitation of proxies.

Q: How many votes are needed for each proposal?

A: Our By-laws provide that each director will be elected by a majority of the votes cast with respect to such director (except in the case of contested elections, in which case directors are elected by a plurality). A "majority of the votes cast" means that the number of votes cast "for" a director exceeds the number of votes cast "against" that director. Broker non-votes and abstentions will have no impact as they are not counted as votes cast for the election of directors. If an incumbent director fails to receive a majority of the votes cast, the director will tender his or her resignation to the Board. The Nominating and Governance Committee or another committee will consider the director's resignation and recommend to the Board whether to accept or reject the resignation. The Board will publicly disclose its decision regarding the resignation within 90 days after the election results are certified.

The vote on the approval of compensation of our named executive officers is an advisory vote and non-binding on the Company. If the majority of the shares present in person or represented by proxy and entitled to vote are cast in favor of the proposal, then it will be deemed to be the approval of the shareholders. Abstentions will have the effect of a vote against the proposal. Broker non-votes will be excluded from the calculation and will have no effect on the outcome of the voting.

The affirmative vote of a majority of the shares present in person or represented by proxy and entitled to vote is required to approve the ratification of the appointment of PwC as the independent registered accounting firm of the Company. Abstentions will have the effect of a vote against this proposal. This proposal is considered a routine matter on which the broker will have discretionary authority to vote on the proposal should a beneficial owner not provide voting instructions. For that reason, if you are a beneficial owner and you wish to vote "for," "against" or "abstain" on this proposal, you will have to provide your broker with such instruction. Otherwise, your broker will vote in its discretion.

For all other matters proposed for a vote at the meeting, including the shareholder proposal, the affirmative vote of a majority of the shares present in person or represented by proxy and entitled to vote is required to approve the matter. Abstentions will have the effect of a vote against these proposals. Broker non-votes will have no effect on the outcome of the voting.

Q: Is my proxy revocable?

A: You may revoke your proxy before it is exercised by voting in person at the Annual Meeting, by timely delivering a subsequent proxy or by notifying us in writing of such revocation to the attention of the Corporate Secretary, Roper Technologies, Inc., 6496 University Parkway, Sarasota, Florida 34240.

If you are not the shareholder of record, you will need documentation from your record holder stating your ownership to vote personally at the Annual Meeting. See "What is a shareholder of record?" above.

Q: What is "householding" and how does it affect me?

A. The proxy rules of the SEC permit companies and intermediaries, such as brokers and banks, to satisfy Proxy Statement delivery requirements for two or more shareholders sharing an address by delivering one set of proxy materials to those shareholders. This procedure, known as "householding," reduces the amount of duplicate information that shareholders receive and lowers our printing and mailing costs.

Certain intermediaries use householding for our proxy materials and our 2023 Annual Report. Therefore, only one set of materials may have been delivered to your address if shareholders share the multiple same address. If you share an address with another shareholder and wish to receive a separate set of materials in the future, or if you would like to receive only one set of materials, you should contact your bank, broker, or other intermediary or us at the address and telephone number below. We will promptly send a separate copy of this Proxy Statement or the 2023 Annual Report if you call us at 941-556-2601 or direct your request in writing to the attention of the Corporate Secretary, Roper Technologies, Inc., 6496 University Parkway, Sarasota, Florida 34240.

Q: How can I find the voting results of the Annual Meeting?

A. The Board of Directors has designated an inspector of election who will tabulate the votes submitted by proxy and by ballot. Preliminary voting results will be announced at the Annual Meeting. Final voting results will be

published in a Current Report on Form 8-K to be filed with the SEC within four business days after the Annual Meeting. If the official voting results are not available at that time, we will provide preliminary voting results in the Current Report on Form 8-K and will provide the final results in an amendment to the Current Report on Form 8-K as soon as they become available.

Q: Who is paying for the expenses involved in preparing and mailing this Proxy Statement?

A: Roper is paying the expenses involved in preparing, assembling and mailing these proxy materials and all costs of soliciting proxies. Our directors, executive officers and other employees may solicit proxies, without additional compensation, personally or by telephone, email or other means of communication. We have also engaged MacKenzie Partners as the proxy solicitor for this Annual Meeting for a fee of approximately \$12,500 plus reasonable expenses. We will reimburse banks. brokers. and other intermediaries, such as custodians, nominees and fiduciaries, that hold our common stock in their names or in the names of their nominees for their reasonable expenses in forwarding proxy materials to beneficial owners.

Q: What is your website for additional information?

A: We maintain a website at www.ropertech.com. The information on our website is not part of this Proxy Statement, and it is not incorporated into any other filings we make with the SEC.



INFORMATION REGARDING THE 2025 ANNUAL MEETING OF SHAREHOLDERS

If you wish to submit a matter to be considered at the 2025 Annual Meeting of Shareholders, you must comply with the procedures set forth below. Any proposal or nomination to be made to the Company should be sent to:

Roper Technologies, Inc. 6496 University Parkway Sarasota, Florida 34240 Attention: Corporate Secretary jstipancich@ropertech.com

- **Proxy Statement Proposals.** If you intend to submit a proposal to be included in the Proxy Statement for the 2025 Annual Meeting of Shareholders, we must receive your proposal no later than December 27, 2024. All proposals must comply with the SEC regulations under Rule 14a-8 for including shareholder proposals in a company's proxy material.
- **Director Candidate Nomination.** Our By-laws set forth the procedures you must follow if you wish to nominate a director candidate in connection with the 2025 Annual Meeting of Shareholders.

Proxy Access to Include Nominees in our 2025 Proxy Statement. If you are a shareholder, or a group of up to 20 shareholders, owning 3% or more of our outstanding common stock continuously for at least three years and wish to nominate a director candidate and require us to include such nominee in our Proxy Statement and form of proxy, you must submit your request so it is received by the Company between November 27, 2024 and December 27, 2024, in accordance with our By-laws. The number of candidates that may be so nominated is limited to the greater of two or the largest whole number that does not exceed 20% of our Board, provided that the shareholder(s) and nominee(s) satisfy the requirements set forth in our By-laws. All proxy access nominations must be accompanied by information about the nominating shareholders as well as the nominees and meet the requirements specified in our By-laws, including the information specified under "Nominees Not for Inclusion in our 2025 Proxy Statement" below.

Nominees Not for Inclusion in our 2025 Proxy Statement. If you wish to nominate a director candidate in connection with the 2025 Annual Meeting of Shareholders and are not requiring that the nominee be included in our Proxy Statement, you must submit the nomination so it is received by the Company between February 12, 2025 and March 14, 2025, in accordance with our By-laws. The notice to nominate a person for election as a Company director must include a written statement setting forth: (i) the name of the person to be nominated; (ii) the number and class of all shares of each class of Company stock owned of record and beneficially by such person, as reported by such person to you; (iii) such other information regarding each nominee proposed by you as would have been required to be included in a Proxy Statement filed pursuant to the proxy rules of the SEC if the nominee had been nominated by the Board of Directors; (iv) such person's signed consent to serve as a director of our Company if elected; (v) your name and address; (vi) the number and class of all shares of each class of Company stock owned of record and beneficially by such shareholder (and any beneficial owner on whose behalf the nomination is made); and (vii) a description of any agreement, arrangement or understanding (including any derivative or short positions, profit interests, options, warrants, stock appreciation or similar rights, hedging transactions and borrowed or loaned shares) that has been entered into by or on behalf of, or any other agreement, arrangement or understanding that has been made, the effect or intent of which is to mitigate loss to, manage risk or benefit of share price changes for, or increase or decrease the voting power of, you (and any beneficial owner on whose behalf the proposal is made) with respect to Roper's securities.

Universal Proxy Rules for Nominees. For all nominees, whether included in our Proxy Statement or otherwise, in addition to satisfying the requirements under our By-laws, if a shareholder intends to comply with the SEC's universal proxy rules and to solicit proxies in support of director nominees other than the Company nominees, the shareholder must provide notice that sets forth the information required by Rule 14a-19 under the Exchange Act, which notice must be postmarked or transmitted electronically to us at our principal executive office no later than 60 calendar days prior to the one-year anniversary date of the Annual Meeting (for the 2025 Annual Meeting of Shareholders, no later than April 13, 2025).

If the date of the Annual Meeting is changed by more than 30 calendar days from such anniversary date, however, then the shareholder must provide notice by the later of 60 calendar days prior to the date of the 2025 Annual Meeting and the 10th calendar day following the date on which public announcement of the date of the 2025 Annual Meeting is first made.

Matters for Annual Meeting Agenda. If you wish to have other business (not the nomination of a director candidate) brought before the 2025 Annual Meeting of Shareholders, you must submit the proposal between February 12, 2025 and March 14, 2025, in accordance with our By-laws. If you intend to present the matter directly at the 2025 Annual Meeting of Shareholders, the notice must include: (a) the text of the proposal; (b) a brief statement of the reasons why you favor the proposal; (c) your name and address; (d) the number and class of all shares of each class of Company stock owned of record and beneficially by you (and any beneficial owner on whose behalf the proposal is made); (e) a description of any agreement, arrangement or understanding (including any derivative or short positions, profit interests, options, warrants, stock appreciation or similar rights, hedging transactions and borrowed or loaned shares) that has been entered into by or on behalf of, or any other agreement, arrangement or understanding that has been made, the effect or intent of which is to mitigate loss to, manage risk or benefit of share price changes for, or increase or decrease the voting power of, you (and any beneficial owner on whose behalf the proposal is made) with respect to Roper's securities; and (f) if applicable, any material interest of you and such beneficial owner in the matter proposed (other than as a shareholder).

With respect to matters not included in the Proxy Statement but properly presented at the 2025 Annual Meeting of Shareholders, management generally will be able to vote proxies in its discretion if it receives notice of the proposal during the period specified above and advises shareholders in the Proxy Statement for the 2025 Annual Meeting of Shareholders about the nature of the matter and how management intends to vote on the matter, unless the proponent of the shareholder proposal: (a) provides us with a timely written statement that the proponent intends to deliver a Proxy Statement to at least the percentage of our voting shares required to carry the proposal; (b) includes the same statement in the proponent's own proxy materials; and (c) provides us with a statement from a solicitor confirming that the necessary steps have been taken to deliver the Proxy Statement to at least the percentage of our voting shares required to carry the proposal.

OTHER MATTERS

As of the date of this Proxy Statement, the Board of Directors knows of no other business which will be or is intended to be presented at the Annual Meeting.

By the Order of the Board of Directors

Any Woods Brintfley

Amy Woods Brinkley Chair of the Board of Directors

Dated: April 26, 2024



[THIS PAGE INTENTIONALLY LEFT BLANK]

APPENDIX A—RECONCILIATIONS

Table 1: Adjusted revenue, EBITDA and EBITDA margin reconciliation (\$M) (from continuing operations)

	2020	2021	2022	2023
GAAP revenue	\$4,022	\$4,834	\$5,372	\$6,178
Purchase accounting adjustment to acquired deferred revenue	12	1	-	-
Adjusted revenue	\$4,034	\$4,835	\$5,372	\$6,178
GAAP earnings before income taxes	\$ 861	\$1,032	\$1,282	\$1,743
Interest expense	219	234	192	165
Depreciation	41	44	37	35
Amortization	451	572	613	720
EBITDA	\$1,572	\$1,882	\$2,124	\$2,663
Purchase accounting adjustment to acquired deferred revenue and commission expense	10	(5)	(5)	-
Restructuring-related expenses associated with the Syntellis acquisition	-	-	-	9
Transaction-related expenses for completed acquisitions	9	-	5	8
Financial impacts associated with the minority investments in Indicor & Certinia	-	-	-	(165)
Gain on sale of non-operating assets	-	-	-	(3)
Gain on sale related to minority investment in Sedaru	-	(28)	-	-
Legal settlement charge	-	-	45	-
Impairment related to merger of Clinisys and Sunquest	-	94	-	-
Adjusted EBITDA	\$1,590	\$1,944	\$2,170	\$2,511
% of adjusted revenue	39.4%	5 40.2%	% 40.4%	۶ 40.6%
Table 2: Adjusted cash flow reconciliation (\$M) (from continuing operations)				
	2020	2021	2022	2023
Operating cash flow	\$1,123	\$1,656	\$ 607	\$2,037
Taxes paid in period related to divestitures	192	-	954	32
Adjusted operating cash flow	\$1,315	\$1,656	\$1,560	\$2,070
Capital expenditures	(25)	(28)) (40)) (68
Capitalized software expenditures	(18)) (30)) (30)) (40
A diverte d'free accele flour	¢4 070	¢4 500	¢4 400	¢4 000

Adjusted free cash flow



\$1,273 \$1,598 \$1,490 \$1,962

Table 3: 2013, 2018 and 2023 Adjusted cash flow reconciliation (\$M)

	2013	2018	2023
Operating cash flow	\$803	\$1,430	\$2,037
Taxes paid in period related to divestitures		-	32
Adjusted operating cash flow	\$803	\$1,430	\$2,070
Capital expenditures	(43)	(49)	(68)
Capitalized software expenditures	(1)	(10)	(40)
Adjusted free cash flow	\$759	\$1,371	\$1,962

Table 4: 2023 Adjusted net earnings reconciliation (\$M) (from continuing operations)

	2023
GAAP net earnings	\$1,368
Restructuring-related expenses associated with the Syntellis acquisition	7
Transaction-related expenses for completed acquisitions	6
Financial impacts associated with the minority investments in Indicor & Certinia	(135)
Gain on sale of non-operating assets	(3)
Amortization of acquisition-related intangible assets	552
Adjusted net earnings	\$1,795

Table 5: 2023 Revenue reconciliation (\$M) (From continuing operations)

	2022	2023	V%
GAAP revenue	\$5,372	\$6,178	15%
Components of revenue growth			
Organic			8%
Acquisitions/divestitures			7%
Foreign exchange		_	-%
Revenue growth		_	15%

Note: Numbers may not foot due to rounding.